### Module



Funded under USAID Cooperative Agreement No. 663-A-00-00-0358-00.

Produced in collaboration with the Ethiopia Public Health Training Initiative, The Carter Center, the Ethiopia Ministry of Health, and the Ethiopia Ministry of Education.

Important Guidelines for Printing and Photocopying Limited permission is granted free of charge

#### Acknowledgement

This module on "Maternal Nutrition" had gone through various steps to be prepared and developed. Without the encouragement and contributions of the Dean's Office and the teaching staff of the University of Gondar, it would not have materialized.

The contributions made by the EPHTI/Carter Center, Dr. Hailu Yenenh, Ato Aklilu Mulugeta and other staff in the Center were beyond imagination. They followed, encouraged and assisted us in all matters to complete the module.

We would like to thank the Tedda Health Service Management Training Center staff for allowing us to use the facilities of the Center in the development of the module.

We would like to express our sincere gratitude to peer reviewers Dr. Mensur Osman, Dr. Sisay Yifru, Ato Solomon Adugna and Ato Getu Degu for their important contribution for the betterment of this module.

We are greatly indebted to the external reviewers Dr. Zewde W/Gebriel, Dr. Tezera Fisseha, Ns R.W. Austin whose comments helped significantly in the improvement of the content and form of final module

· Svijejij

#### **Abbreviations**

ABCD = Anthropometry, biochemical, clinical and dietary methods

AIDS = Acquired Immuno Deficiency Syndrome

BMI = Body Mass Index

B.M.I. = Body Mass Index

EDTA = Ethylenediamine Tetra Acetic acid

EHO = Environmental Health Officer

ENA = Essential Nutrition Actions

HCT = Hematocrit

HFA = Height For Age

HIV = Human Immune Deficiency Virus

IDD = lodine Deficiency Disorder

ICSM = International council for standardization hematology

IQ = Intelligence Quotient

IUGR = Intra Uterine Growth Retardation

IU = International Unit

LBW = Low Birth Weight

PCV = Packed Cell Volume

PEM = Protein Energy Malnutrition

PEM = Protein Energy Malnutrition

RBCs = Red Blood Cells

SGA = Small Gestational Age

SD = Standard Deviation

TB = Tuberculosis

TT = Tetanus Toxoid

U.S. = United States

WFH = Weight for Height

### **Table of Contents**

Topic	Page
Acknowledgement	i
Abbreviations	ii
Table of Contents	
List of Figures	vi
List of Figures	vii
UNIT ONE Introduction	1
1.1. Purposes and Uses of the Module	1
1.2. Direction	2
UNIT TWO Core Module	3
2. 1. Pre-test	3
2. 2. Causes and Distribution of Maternal Malnutrition	5
2. 3. Factors Affecting Maternal Nutrition	5
2. 4. Maternal Health	
	The state of the s
eldoldis - ethiopi	

3.1.5. Prevention and Treatment of Iron Deficiency	31
3.1.6. Assessment of Maternal Malnutrition	31
3.1.7. Nutrition Intervention	31
3.1.8. Nutrition in Mothers	33
3.1.9. Supplementation	35
The second secon	
Sup o Ethics	



3.4.4. Learning Activities: Case Study	55
3.4.5. Laboratory Investigations Associated with Maternal Malnutrition	56
3.4.6. Investigation for Blood and Intestinal Parasites	58
3.4.7. Posttest	58

### List of tables

Table 1: Recommended Daily Dietary Allowa	nces for Women14
Table 2: Waterlow Classification	
Table 3: Degree of Anemia and Treatment w	ith Iron and Folic Acid25
Table 4: Dosage of Iron and Folic Acid	41
Table 5: Showing the PMI and Recommende	d Weight Increase During
Pregnancy	65
	N. Pari
D. A	
10000	
elacine · Ethiopia	
- 4	

## List of figures

Fig. 1. Cycle of Malnutrition		8
Fig. 2. The Vicious Cycle of Malnutrition ar	nd HIV Pathogenesis	14
attito.		
	All Sign	
	Wiles	70
D.		
eldoldis • ethiopia		
:414 • 9117.		

# UNIT ONE INTRODUCTION

lodine deficiency and mental development, is directly related. The presence of goiter reflects a significant iodine deficiency in a population. Iodine deficiency has long been recognized as a problem of public health importance in Ethiopia. Therefore, health science students, instructors and graduate health professionals attempting to improve the nutrition of mothers, especially during pregnancy and lactation, can use this module.

#### 1. 2. Direction

- Attempt all the pre test questions.
- Go through the core module and ensure that you have understood the epidemiology, causes, preventive and management aspects of maternal nutrition.
- Each category of students should:
  - Ø Read their respective satellite module
  - Ø Study and discuss their own specific learning objectives and activities.
- Answer all posttest questions

Sidoini3

 Compare your answers of the pretest and posttest by checking against the key given.

SVIIGIIIII)

6. One	e of the following are underline cau	es for retarded	l fetal growth <b>exc</b>	ept
a.	Poor maternal nutrition	. Acute and cl	nronic illness	
b.	Anemia	. None of the a	above	
7. Wh	ich method of nutrition intervention	s least practice	ed in Ethiopia?	
a.	Food fortification	c. Supple	ementation	
b.	Price policy	d. Nutriti	on education	
8. On	ne of the following <i>is not</i> anthropon	etric measuren	nent:	
	<u> </u>			
	98			
			W St	70
	10/413 · euh			
D				
	Un.			
	will a cillip	0 = .		
	1441 0 000		_	

14		Which of the following woman	g statement	is/are	true abo	out well n	ourished	HIV	infected
			to AIDC		ط ۱۱۱ م	the chave			
		Delay HIV progression			d. All of	the above			
		Maintain body weight	•						
	C.	Enhance response fo	r antiretrovira	al drug	gs				
			FAME			Who.			
15	5. V	/hich statement is true	about materr	nal nu	trition?		778		
	a.	Carbohydrate is the c	nly calorie fo	or lacta	ating moth	ner			
	b.	The nutritional require	ement of lact	ating v	women is	more tha	n pregnan	t wor	men.
	C.	Vitamin A should be o	given routine	ly to a	II pregnar	nt women			
	d.	None of the above							
16	<b>5.</b>	The normal average we	eight gain in	pregna	ancy is				
	a.	3.5kg		c. 10k	g				
	b.	8.5kg		d. 12.	5kg				
2.	2.	Causes of matern	al malnutr	ition					
						All as a			
						VI) DE C			70
						*			
	1	Mo-	- 19	La	Pos.				
		(O/413 •		0					
		LAST A	01-2						

- Pork is forbidden for religious and cultural reasons.
- The belief that eating heavy meals during pregnancy would cause big baby resulting delay in labor.
- Fear of evil eye and not exposing infants to sunlight
- Considering vegetables (mainly kale) as a poor man's diet
- Discrimination in feeding among family members, adult males (head of the house hold) before females and feeding of children with left over food.

#### **Economic Resources**

An adequate diet may be related to a person's finances. The lower a person's economic level, the less likely it is that his or her diet is nutritionally adequate. In Ethiopia, mothers are a lower priority due to the cultural influence. They are also economically dependent.

#### Gender

Nutritional requirements vary between men and women. To prevent anemia, women need more dietary iron to offset menstrual blood loss.

#### 2. 4. Maternal Health and Pregnancy Outcome

The state of the mother's physiology, especially reproductive physiology, at the time when pregnancy commences has considerable influence on the growth of the fetus. Several studies provide evidence for the relationship between adult size reproductive efficiency and socio economic status. In general, the baby of a short woman is lighter and has less vitality and lower survival than that of a tall woman. Stunting in the mother cannot be overcome by a good diet in pregnancy and the same applies to reproductive efficiency.

The growth of the fetus can be regarded as a result of the interaction between its genetic potential and the intrauterine environment. Mothers who enter pregnancy with sound reproductive physiology, and who have not suffered ill

health or nutritional deprivation in childhood, will have larger and healthier infants than mothers who do not have such advantages.

There are many short mothers in the lower socio economic groups, which means that inadequate nutrition and illnesses prevent many girls in the social group from achieving optimal physique.

#### 2. 5. What mothers should do during pregnancy

- Help clients to understand the importance of adequate weight gain during pregnancy. Strongly discourage clients who are obese from attempting to loss weight during pregnancy. Weight gain during pregnancy is recommended.
- Encourage clients to plan meals carefully so that all of the nutrients needed during pregnancy can be included without excess calories using a food guide for pregnancy is helpful. Strongly discourage the pregnant woman from using alcohol.
- Caffeine intake should be limited, instruct client to take only vitamins and minerals prescribed. Excess amount can be harmful.
- Advise clients that skipping meal is a poor practice, especially for the pregnant woman. The fetus needs a steady supply of nutrients.
- Encourage the pregnant mother to use high fiber foods and plenty of fluids to avoid constipation.
- Give priority to helping pregnant teenagers improve their eating habits. Additionally, teenagers need snacks that are nutritious and at the same time acceptable to the teenagers.
- Take advantage of the client's high motivation during pregnancy to provide nutrition education for the family as well as for the pregnant woman.

Alcohol consumption such as liquor, Wine, Beer, Tella, Teje, and Areki should be avoided during pregnancy.

Many factors cause variation in weight at birth, but in developing countries the mother's health and nutritional status and her diet during pregnancy are most important.

One of the reasons for low birth weight is retarded fetal growth and this occurs due to poor maternal nutrition. Moreover, the following factors should be known as causes for low birth or improving birth weight:

- Anemia
- Acute or chronic infection such as TB
- Effort to increase the amount of food available to pregnant and lactating mothers can be the most effective way of improving their health and that of their infants.
- To support lactation and maintain sufficient maternal reserves, most mothers in developing countries will need to eat about 650 additional kilo – calories (the equivalent of one extra meal) everyday.
- Mothers should eat a balanced diet (including fruits and vegetables, animal products, and fortified foods, when possible) by consuming a Variety of foods.
- Community and household members should be informed of the importance of making additional food available to women during pregnancy and lactation, as well as helping them to reduce their workload and obtain adequate rest.

SVIJGIJI<sub>II</sub>

#### 2.6. Maternal Nutritional Problems:

- 1. Types of malnutrition
  - a) Protein Energy malnutrition
  - b) Micronutrient malnutrition
  - c) Obesity

6/00/413

3. Maternal malnutrition: a life cycle issue

- Ø Fatigue and weakness
- Ø Low productivity
- Ø Obstructed labor
- ⇒ Infant health
  - Ø Increased fetal and neonatal death
  - Ø Intrauterine growth retardation
  - Ø Low birth weight
  - Ø Pre term delivery
  - Ø Decreased immune function
  - Ø Birth defects
  - Ø Cretinism and decreased IQ
- ⇒ To the family and community
  - Ø Increased expenditure
  - Ø Affect the socio economic condition.
- 5. The common maternal nutritional problems
  - Ø Protein energy malnutrition
  - Ø Iron and folic acid deficiency.
  - Ø Vitamin A deficiency
  - Ø lodine deficiency
  - Ø Folic acid deficiency
  - Ø Zinc deficiency
  - Ø Vit. B<sub>6</sub> and B<sub>12</sub> deficiency
  - ⇒ Protein energy malnutrition

It is due to deficiency of proteins, fat and carbohydrate

#### Consequences

- Ø Low resistance to Infection
- Ø Obstructed labor
- Ø High Maternal Mortality
- Ø Low birth weight and IUGR
- Ø High Neonatal and infant mortality

#### ⇒ Iron deficiency

- Ø It is the most common cause of anemia
- Ø Anemia is defined in first and third trimesters hemoglobin concentration less than 11gm/100ml or Hematocrit less than 33% and in second trimesters hemoglobin less than 10.5gm/100ml or Hematocrit less than 32%
- Ø Causes of dietary iron deficiency
  - š Low dietary iron intake
  - š Low iron bioavailability
  - š Consumption of iron absorption prohibitors
- Ø Other causes of anemia parasitic infections and malaria. Parasitic infections like Hookworm
  - š Causes blood loss
  - š Increase iron loss
- Ø Malaria
  - š Destroys red blood cells
  - š Leads to severe anemia
  - š Increases risk in pregnancy
- Ø Consequences of maternal anemia
  - š Maternal death
  - š Reduced transfer of iron to the fetus
  - š Low birth weight
  - š Neonatal mortality
  - š Reduced physical activity and productivity
  - š Impaired cognition
- ⇒ Vitamin A deficiency
  - Ø Causes
    - š Inadequate intake
    - š Recurrent infection
    - š Reproductive cycle
  - Ø Consequences
    - š Night blindness

Men

- š Maternal mortality
- š Miscarriage
- š Still birth
- š Low birth weight
- š Reduced transfer of vitamin A to fetus
- š HIV vertical transmission
- š Low vitamin A concentration in breast milk

#### ⇒ lodine deficiency

#### Ø Causes

- š Living in the mountainous area where plant foods have inadequate iodine
- š Taking cassava tuber as a food with out detoxifying it and other chelating substances
- š Not taking sea foods
- š Not consuming lodide Diet

#### Ø Consequences

- š Impaired cognition
- š Poor school performance
- š Endemic cretinism

#### ⇒ Folic acid deficiency

#### Ø Cause

- š Nutritional deficiency
- š Drugs that affects bio availability

#### Ø Consequences

- š Maternal anemia
- š Neural tube defect
- š Low birth weight

#### 2.7. Common problems related to maternal nutrition in pregnancy

Health workers are likely to encounter a number of nutritional problems in day-to-day prenatal care.

#### 1. Nausea vomiting and hyper emesis gravidarum

- Usually in first trimester
- Cause discomfort anxiety as well as weight loss, ketosis and dehydration in more severe cases.

#### 2. Pica

- The craving and eating of non-foods such as laundry starch and clay.
- It is common in some ethnic group
- The etiology is unknown but cultural belief and iron deficiency anemia could be attributed to be contributing factors.
- Pica replaces ingested nutritious food and may bind dietary iron, leading to anemia. There is a possibility that the ingested substance to be toxic

#### 3. Constipation

Can be treated by increasing dietary fibers, fluid intake and exercise

#### 4. Vegetarianism

The strict Vegan lacks essential amino acids from animal proteins Problems high weight increment (gain)

#### 5. Food restriction

- Dieting and fasting on a chronic basis can result in sub optimal fetal growth.
- Bulimia and anorexia nervosa reflects extreme form of food restriction and malnutrition

#### 6. Ingestion of caffeine

Moins . Ethion.

Caffeine is contained in foodstuffs like coffee chocolate and coca beverages.

Problems – withdrawal symptoms including nausea, lethargy, malaise and headache, insomnia acid indigestion, reflex and urinary frequency.

#### 2.8. HIV/AIDS and maternal nutrition

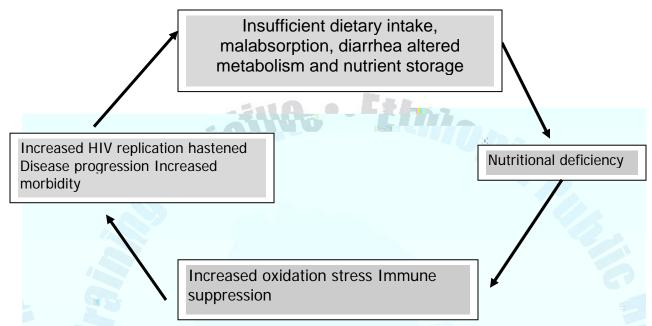


Figure 2: The Vicious Cycle of Malnutrition and HIV pathogenesis

- Good nutrition delay HIV progression in to AIDS, maintain body weight and strength, enhance responses to therapy
- Antiretroviral drugs and (ARV) food/nutrient can interact.

#### 2.9. Maternal Nutritional Requirements

Table. 1: Recommended Daily Dietary Allowances for Women Before and During Pregnancy and Lactation.

	•			
Nutrients	Non- pregnant	Pregnant	Lactating	Food
Energy (kcal)	2200	2500	2600	Protein, carbohydrate and fat
Protein (gm)	50.55	60	65	Meat, fish poultry, dairy, and
		Allis.		legumes
Vitamin A (μg)	800	800	1300	Fruits, vegetable and liver
Folate (μg)	180	400	280	Leafy vegetable and liver.
Iron (mg)	15	30	15	Seafood, meat and grains
lodine (μg)	150	175	200	lodinated salt and seafood

#### 1. Diet during pregnancy and lactation

Make sure the type of food used to prepare her meals and snacks gives her enough to achieve daily energy requirement in non-pregnant woman (2200kcal), pregnant women (2500kcal) and lactating woman (2600kcal)

#### 2. Weight gain during pregnancy

The recommended weight gain in pregnancy is 11.5 to 16kg; on average is 12.5kg for women with normal pregnancy body mass index (BMI).

- Low weight gain associated with SGA, LBW and pre term delivery
- Excess weight gain cause macrosomia and increased cesarean delivery
- Components of weight gain during pregnancy

		Total	<u>12500 am</u>
0	Fat		<u>4000 gm</u>
0	Water		1200 gm
0	Blood		1250 gm
0	Uterus an	nd breast	= 1300 gm
0	Fetus, pla	acenta, amniotic fluid	= 4750 gm

#### Assessment of maternal nutritional status

Nutritional assessment is the process of estimating the nutritional position of an individual or group, at a given point in time, by using proxy measurement of nutritional adequacy. It provides an indication of the adequacy of the balance between dietary intake and metabolic requirement.

#### **Uses of Nutritional Assessment**

It should aim at discovering facts to guide actions intended to improve nutrition and health.

- a) Diagnostic tool; (individual and group)
  - Š Does a problem exist identify
  - š Type of problems
  - š Magnitude of the problem
  - š Who are affected by the problem

- b) Monitoring tool (individuals and group)
  - š Requires repeated assessment over time
  - š Has the situation changed?
  - š Direction and magnitude of change
- c) Evaluation tool (individual or group). To what extent has the intervention, treatment, or programme had the intended effect (impact)

#### 2.10. Assessment Methods

#### Assessment of maternal nutritional status

Maternal nutritional status can be assessed using the ABCD (Anthropometry, Biochemical, clinical and dietary methods).

#### a. Anthropometric assessment

Measurement of the variation of physical dimensions and the gross composition of the human body at different age levels and degrees of nutrition.

#### Two types:

- Growth measurement
- Body composition (body fat, and fat-free mass)

Indices can be derived directly from a single raw measurement;

- Height for age
- Weight for height
- Weigth for age

Anthropometrics assessment of growth

Common measurements include;

- Stature (height)
- 2. Body weight
- 3. Skin fold

Indices derived from growth measurements;

- 1. Weight-for-height: (used for under 5 children)
  - Sensitive index of current nutritional status
  - Valuable as index of wasting

#### Limitations:

Oedema and obesity may complicate

#### 2. Height-for-age:

- Estimates the past or chronic nutritional status
- Valuable as an index of stunting

#### Stunting:

- Slowing of skeletal growth and stature
- End result of a reduced rate of linear growth
- Results from extended period of inadequate food intake and high morbidity
- Depends on genetic/ethnic factors
- Accurate measurement technique is essential because of narrow distribution of height measurement at a given age

#### 3. Weight for age

- Used for under 5 children for growth monitoring by health institutions
- Less sensitive index because of inaccurate age estimation
- Valuable as an index of underweight

#### 4. Weight changes:

A reflection of changes in protein, water, mineral and/or body fat content.

#### 5. Weight/height ratio:

Frequently used for adults

Measures body weight corrected for height

#### Two types:

Relative weight

Power type indices

Relative weight expresses the weight of a given subject as per

Anthropometrics techniques can indirectly assess these two body compartments, and variations in their amount and proportion can be used as indices of nutritional status.

#### The WATERLOW Classification

The nutritional status of the children is a reflection of the nutrition status of the household. Waterlow pointed out two different types of deficit: a deficit in *WEIGHT-FOR-HEIGHT* (wasting) and a deficit in *HEIGHT-FOR-AGE* (stunting). Waterlow recommends that individuals should be classified according to the degree of wasting and the degree of stunting. He provides a two-way table and suggests how the cut-off points should be chosen.

#### Classification of all degree of PEM

 Waterlow has suggested classification based on wasting (current malnutrition) or stunting (chronic malnutrition)

WFH = 80% of the Reference standard or

- 2 SD below the median

HFA = 90% or -2 SD below the median

Table 2: Waterlow classification

7		Weight	
		Above>-2SD	Below<-2SD
	Above>-2SD	Normal	Acute malnutrition
Height		Nutritional	Chronic
	Below<-2	Dwarfism	
	SD		
-140[H]	16 • E	lisiji.	

Thyroid gland

#### **Common indicators**

- Edema
- Dyspigmentation of the hair
- Angular Stomatits
- Corneal lesions
- · Swelling (enlargement) of glands
- Xerosis, etc.

Advantage of this method, it does not require elaborate equipment or laboratory; several can be done by minimally trained personnel.

#### Limitation:

- (a) Specificity is low; many of the signs are associated with a number of nutritional disorders as well as non-nutritional disorders.
- (b) Sensitivity is low; sign may appear in the recovery as well as the deficiency state

#### **Assessing PEM in women**

- Height less than 1.45m
- Weight less than 45kg
- BMI less than 18.5 (thinness)
- Pregnant weight gain less than 1.5kg/month in the second and third trimesters (or less than 10.5kg gained over full course of pregnancy)

#### **Methods of nutrition intervention**

- š Food fortification
- š Food for work
- š Price subsidization
- š Supplementation
- š Dietary diversification and modification
- š Family planning
- š Integration of nutrition with health
- š Price policy

š PHC (immunization, Control Diarrhea Diseases, Malaria Control, dewarming, watering Sarah

#### 2.11. Mechanisms of Nutrition Interventions

There are five principal mechanisms through which all interventions work.

- 1. Availability of food at local or regional level. Making the required foods more available with respect to place and time.
- Accessibility to food and availability of foodstuff at the household level.
   Making the required foods more accessible and available to the households.
- 3. Food utilization at household level. Making better use of available foods.
  Food processing like fermentation, germination preparing weaning food. This includes:
  - š Nutrition education (face to face, mass media), rehabilitation
  - š Breast feeding
  - š Food formulation
- 4. Distribution within the household.
  - š Intra household distribution of food
  - š Supplementation
  - š Education
- 5. Physiological utilization
  - š Health service activities and environmental sanitation
  - š Primary health care
  - š Environmental health

#### **Key interventions to improve Maternal Nutrition**

Improving Maternal Nutrition

- Ensure access to and consumption of salt fortified with iodine in every household
- Distribute a high dose of vitamin

- Increase food intake during pregnancy and lactation
- Access to labor saving devices

Rationale for supplements or fortified food products for mothers

- Š Certain nutrients in breast milk can be affected by maternal diet (vitamin A, Thiamin, Riboflavin, Vitamin B6, Vitamin B12, Iodine, Selenium)
- š First choice is improvement of mothers diet, but cost constraints limit options
- š Adequate micronutrient intake during lactation can benefit both mother and infant

#### 2. 12. Essential Nutrition Actions (ENA) Approach:

#### An action oriented approach to nutrition...

If we use the ENA approach to nutrition, estimated decrease of child mortality is 25%. The seven essential actions and the six contact points should be included in the curricula of all health science students.

#### **Action areas:**

#### 1. Women's nutrition:

Key messages:

During pregnancy and lactation

- Increase feeding
- Iron/Folic Acid Supplementations
- Treatment and prevention of malaria
- De-worming during pregnancy
- Vitamin A Capsule after delivery

#### **2. Control of Vita•** Key messages:

#### 3. Control of Anemia:

Key messages:

- Supplementation of women and children (IMCI)
- De-worming for pregnant women and children (Twice/year)
- Malaria control
- Iron rich foods
- Fortifications
- Vitamin C rich foods

#### 4. Control of Iodine Deficiency Disorders:

Key messages

Access and consumption by all families of iodized salt

How the Essential Nutrition Actions expands coverage of nutrition support in the health sector:

#### Critical contact points in the lifecycle

- 1. During Antenatal Care
  - Pregnancy: TT
  - Antenatal visit, Iron/Folic Acid
  - De-worming
  - Maternal diet
  - Exclusive Breast Feeding
  - Risk signs, Family Planning, Sexually Transmitted Infection prevention
  - Safe delivery, iodized salt
- 2. Delivery
  - Safe delivery,
  - Exclusive Breast Feeding
  - Vitamin A, Iron/Folic Acid
  - Diet, Family Planning and Sexually Transmitted Infection, Referral
- 3. Postnatal and Family Planning:
  - Exclusive Breast Feeding, Diet, Iron/Folic Acid

- Vitamin A, Iron/Folic Acid
- Vitamin A, Iron/Folic Acid
- Family Planning, Sexually Transmitted Infection prevention
- Child's vaccination

#### 4. Immunizations:

- Vaccination, Vitamin A
- De-worming
- Assess and treat infant's anemia
- Family Planning, Sexually Transmitted Infection prevention.

#### **Recommendations for Maternal Nutrition**

<ul> <li>During Pregnancy</li> </ul>	Increase food and vitamin A intake
- Postpartum	In areas where vitamin A deficiency common, take a single
	high-dose (200,000IU) vitamin A capsule as soon as
	possible, but not latter than eight weeks postpartum
- During Lactation	Increase food and vitamin A intake
	Plan for recuperative period between lactation and the next
	pregnancy
- All times	diversify the diet to improve vitamin A and other
	micronutrient intake

#### **Priority Nutrition Activities in District Health Services**

#### District Level

- Monitor nutrition problems, identify sub-populations at risk of nutrition problems, and direct additional resources to high risk areas
- Provide resources and tools to implement nutrition activities at health facilities and in communities
- Implement communications strategies to reinforce priority nutrition messages
- Implement special actions to supplement routine services, e.g., campaigns to distribute micronutrient
- Provide facilities for management of severe malnutrition and anemia

Form partnerships with private providers in the district

#### **Health Facility Level**

- Carry out essential nutrition actions at these contacts with women: during pregnancy, at delivery and postpartum, and in the weeks following delivery
- Detect, treat/ refer severe anemia
- Build community partnership in the catchments area
- Train and supply community workers; encourage private providers to follow appropriate guidelines
- Implement special actions to achieve coverage targets, e.g., local micronutrient distribution days
- Record and monitor the coverage of essential actions; conduct surveillance of nutrition problems

#### **Community Level**

- Identify and support a system to follow all pregnant women at least through delivery and in the first few weeks postpartum
- Train and support birth attendants, women's groups, and other workers to give key nutrition services
- Support family planning choices
- Make community leaders and families aware of priority nutrition problems and needed actions
- · Record and monitor key nutrition indicators

#### Vitamin A

In areas where vitamin A deficiency is common, post partum women should be given a single high dose (200,000 IU), vitamin A capsule as soon after delivery as possible, but not later than eight weeks of postpartum. High dose vitamin A supplements should not be taken during pregnancy as it may harm the developing fetus. Since the risk of pregnancy for lactating women is very low during the 45 days postpartum, this is the only time they should be given the high-dose capsule.

Target Group Do	osage (IU)  Fr	equency
-----------------	----------------	---------

Post partum women 200, 000 within 45 days after delivery

#### **lodine** capsule

As a short-term strategy in highly endemic areas, Lipiodol (iodized oil capsule), should be distributed on a one-time basis to individuals. This will cover the recipients for one to two years until salt lodization processes are in place.

Dosages are: One capsule for pregnant women

Two capsules for women in the reproductive age

#### Iron and folic acid

Supplementation for pregnant and lactating women

Pregnant women require a much higher amount of iron than is met by most diets and therefore, it is important that they receive iron supplements. In places where anemia prevalence is high, supplementation should continue in to the postpartum period to enable them acquire adequate stores of iron.

Iron and folic acid doses for universal supplementation for pregnant and lactating women.

Table: 3 - Degree of anemia and treatment with iron and folic acid

	Prevalence of anemia		All	
	in pregnant women in	Doses	Duration	
	the area		N. S.	
	<b>&gt;</b>	Iron: 60 mg /day+ Folic acid;	Six months during pregnancy	
١.	<40 %	400mg/day	(or if started late, extend to	
`		12011	post natal period for a total	
		· avije.	duration of six months)	
	44.4	Iron: 60 mg /day +	Six months during pregnancy	
	> 40%	Folic acid; 400mg/day	plus continuing to three	
1			months post-partum (or a total	
			duration of nine months)	

#### **Food Fortification**

6/40/413

Food fortification means adding a needed nutrient or nutrients to foods, which are centrally produced and commonly eaten within a particular society. Food fortification is a major intervention in the effort to reduce iron, vitamin A and iodine deficiency in both developing and industrialized countries.

## 2.13. Control and prevention of iodine deficiency disorders (IDD) Strategies

The main strategies to control and eliminate iodine deficiency are:

- 1. Universal lodization of salt for human and animal consumption
- 2. Supplementation of iodine capsules to populations in highly endemic areas

**SVIJGIJ**II

## UNIT THREE SATELLITE MODULE

## 3.1. SATELLITE MODULE FOR HEALTH OFFICER STUDENTS ON MATERNAL NUTRITION

#### 3.1.1. Introduction

Under the normal conditions the mother's weight increases by 20% during pregnancy. In well-nourished mothers from industrial countries this corresponds to the average weight gain of 12.5 Kgs.

In developing countries, studies among poor mothers show that many of them gain only about 5 to 7 Kgs during pregnancy. Low weight gain during pregnancy of poor mothers may be due to mother's health and nutritional status when they enter pregnancy and their diet during pregnancy.

**Maternal Health:** Health workers are in a strong position to design and implement nutrition programs. They are also powerful motivators who can help change family practices and community beliefs about the care and feeding of women. The health workers will design programs to:

- š Carry out essential nutrition actions at theses contacts with women, during pregnancy, at delivery, and postpartum, and in the weeks following delivery.
- 5 Detect severe anemia and refer the women if a blood transfusion is needed.
- š Identify and support a system to follow all pregnant women at least through delivery and in the first few weeks postpartum.
- š Train and support birth attendants, women's groups, and other workers to give nutrition services.
- š Support family planning choice.
- š Make community leaders and families aware of priority nutrition problems and needed actions.

š Record and monitor key nutrition indicators of maternal nutrition.

## 3.1.2. Learning objectives:

At the end of the course the student will be able to:

- š Discuss the role of nutrition in the promotion of maternal health.
- š Discuss some of the important causes of maternal malnutrition
- š Explain common maternal nutritional problems
- š Identify the available intervention methods

## 3.1.3. What are the common maternal nutritional problems? See Core Module.

## 3.1.4. Treatment and prevention of vitamin A deficiency:

Vitamin A deficiency is a major health problem in Ethiopia. Bitot's Spot was reported to be 0.8% nationwide in Ethiopia. WHO identifies the area as having a problem of public health significance if Bitot's Spot is greater than 0.5%.

Vitamin A deficiency occurs when vitamin A intake (or liver stores) fails to meet daily metabolic requirements. The most common cause is inadequate consumption of vitamin A rich foods. Deficiency also occurs when there is problem of absorption, conversion or utilization of vitamin A or when there are repeated infections of diseases such as measles or diarrhea. In the absence of foods containing oils or fats in the diet, vitamin A is not well absorbed and utilized.

Vitamin A deficiency has long been associated with blindness. Recent research reveals that vitamin A deficiency is associated with increased morbidity and mortality. In countries like Ethiopia, where diarrhea, acute respiratory infection, and measles are among major causes of child mortality, Vitamin A deficiency is of specific concern.

Rationale for action:

Improving vitamin A status:

- Š Prevents night blindness, xerophthalmia, corneal destruction, and blindness
- š May reduce birth defects
- š Prevents epithelial and perhaps other types of cancer

### **Strategies**

The main strategies, which have been adopted globally to control and eliminate vitamin A deficiency, are:

- 1. Supplementation
- 2. Dietary diversification and modification
- 3. Food fortification

In areas where vitamin A deficiency is common, post-partum women should be given a single high-dose (200,000 IU) Vitamin A capsule as soon after delivery as possible. This will help to build up vitamin A stores, improve the vitamin A content of breast milk, and reduce the risk of infection in mothers and infant.

High dose vitamin A supplements should not be taken during pregnancy as it may harm



#### Animal sources of vitamin A

The best food sources of pre-formed active retinol, which is most effectively used by the body, are animal foods. These include egg yolks, organ meats such as liver, whole milk, and milk products, small fish with liver intact, fish, cod-liver oil, butter, and ghee.

#### Plant sources of Vitamin A

Plants contain beta-carotene that needs to be converted into retinol by the body. The best plant sources of vitamin A are dark orange or dark yellow fruits and vegetables such as papayas, mangoes, pumpkins, carrots, and yellow or orange sweet potatoes and dark green vegetables such as spinach, kale and Swiss chard. Gommen is an example of a traditional plant, which is rich in vitamin A and commonly included in the Ethiopian diet.

#### Food fortification with vitamin A

This involves adding one or more vitamins to commonly consumed foods.

This strategy is beneficial for the whole population if many types of foods for human consumption were to be processed and fortified at the factory level. Unfortunately food fortification is not well known in Ethiopia. Some efforts are under way to fortify sugar and oils that are being produced in some of the larger factories.

#### **Deficiency of Iron**

Causes of anemia are multiple and the main causes are nutritional deficiencies, which represent more than half of all cases. Other causes of anemia include blood loss through hemorrhage, destruction of red blood cells by infections, and genetic defects of red blood cells.

SVIIGIN

## Causes of iron deficiency

- š Insufficient iron in the diet
- š Blood loss during menstruation
- š Heavy load of intestinal parasites such as schistosomiasis, tricuriasis and, ascariasis

## **Protein Energy Malnutrition (PEM)**

PEM is today the most serious nutritional problem in Africa and other developing countries. Its two clinical forms are kawashiorkor and marasmus.

These diseases occur most often in children between one and three years of age, after they have been taken off the breast. There ar E14101413 **SVIJGIJI** 

and consequently, the pressure they exert also is reduced. When there is insufficient pressure to remove fluid from the tissues, edema results.

## **Nutrition Education should focus on:**

Ø

#### **ALCOHOL CONSUMPTION SUCH AS:**

-Liquor -Tella

-Wine -Teje

-Beer -Areki

Alcohol mentioned above should be avoided during pregnancy. Use of alcohol is associated with the risk of birth defects, as alcohol enters both the maternal and the fetal bloodstream. Babies born to alcoholic mothers may develop fetal alcohol syndrome. This disorder is characterized by low birth weight, and slow growth and development. In some cases there may be permanent mental retardation.

## 3.1.9. Supplementation

This refers to an administration of a nutrient in the form of a tablet, a capsule or an injection. For example some of the nutrients that are considered in the supplementation programmes in Ethiopia are: -

- Ø Vitamin A for children under five year old and lactating mothers
- Ø Iron for pregnant mothers and any anemic person
- Ø Folic acid for pregnant mothers and any person with macrocytic (megaloblastic) anemia
- Ø lodine for everybody in the goiter endemic area in the form of iodized salt
- Ø Vitamin K (Menadione) for pre-term newborns and other people with vitamin K dependent clotting factor deficiency.

#### **STRATEGIES**

The main strategies are:

- 1. Supplementation of iron and folic acid
- 2. Treatment of severe anemia
- Dietary diversification (increased production and Consumption of locally available iron rich food)
- 4. Fortification of food with iron and vitamin A
- 5. Control of malaria (prophylaxis and treatment), Helminthiasis and schistosomiasis.

#### **Fortification**

For fortification to be opted as a strategy to address special nutrient problems the following concerns need to be addressed:

- Ø The staple food should be centrally produced by firms
- Ø Consumption of the staple food should not vary from day to day
- Ø The target nutrient must be bioavailable from the vehicle food
- Ø The vehicle be culturally accepted
- Ø The fortification nutrient should not alter the color, taste, shelf life, or cost of the vehicle
- Ø There should be a law to enforce the implementation of consumption of the fortified product
- Ø There should be a quality control mechanism as to the quality of the fortified product in terms of its nutrient content.

#### 3.10. Case Study (learning activity)

A 30-year-old woman came to the health center with complaints of weakness, swelling of the lower extremities, and sometimes of the face. She has four children and her husband is not living with her. She is a daily laborer and is responsible for taking care of her children. Their daily diet consists mainly of cereals.

- 1. Based on the above information, what is your diagnosis?
- 2. What are the possible causes of her complaint?
- 3. What diagnostic work would be appropriate?
- 4. Describe your treatment.

#### **Treatment of malnourished mothers:**

- § Efforts to increase the amount of food available to pregnant and lactating mothers
  can be the most effective way of improving their health and that of their infants.
- š To support lactation and maintain sufficient maternal reserves, most mothers in developing countries should eat about 650 additional kilocalories per day.
- Š Mothers should eat a balanced diet including fruits, vegetables, animal products, and fortified foods when possible.

## 3.2. Satellite Module for Nursing Students on Maternal Nutrition

#### 3.2.1. Introduction

Nutrition plays an important role in maintaining health, preventing disease, promoting normal growth and development and supports daily activity. For this reason everybody is expected to get adequate nutrition, especially woman's of child bearing age.

The nutritional status of the mother is important to her own as well as to her infant's well-being.

## 1. Purpose and use of the module

This satellite module is prepared for nursing students to equip them with the knowledge and practice needed for identification and management of maternal nutritional problems using the nursing process and providing appropriate nursing care.

#### 2. Directions for using this satellite module

For better understanding of the module, students are advised to follow the following directions

SVIIGIIII.


- š After completion of the core module go through the satellite module
- Š Do pre and post test questions

6/40/1/13

Š Do the learning activity – case study and critical thinking exercise

conjunctiva was pale and confirmed pregnancy in the patient. The nurse also assessed the nutritional status of the woman, which revealed BMI of 16 Kg/m². By the end of her pregnancy, she has gained 7 kilograms.

## Questions



### 3.2.5. Factors that affect maternal nutritional status

Refer to the core module

#### 3.2.6. Assessment of maternal nutritional status

Refer to the core module

## 3.2.7. Intervention against maternal nutritional problems

Refer to the core module

## 3.2.8. Management of Maternal Nutritional Problems

### 1. Objectives for protein energy malnutrition management

- Achieve rapid regeneration of tissues and institute cure of malnutrition
- Treat complications and reduce case fatality
- Achieve rehabilitation on a well balanced diet
- Prevent relapse & future deterioration, through education
- Achieve long-term follow up with the view of helping individual family members and community.

### 2. Management of micronutrient deficiencies

## I. Iron deficiency anemia

a) Iron/Folic acid supplements for the pregnant women to prevent anemia

Table. 4: Dosage of iron and folic acid

Doses of Iron/Folic acid	Duration
	š Six months during pregnancy where
Iron 60mg/day	anemia prevalence is < 40%
Folic acid 400 mg/day	š Six months during pregnancy and 3 months postpartum where anemia
S. EUIIODI.	prevalence is

- š Associated with extreme pallor of conjunctiva, oral mucosa, palm or nail beds or breathlessness at rest
- 2. Decide whether to treat or refer cases of severe anemia

Criteria for referral to a hospital

- š Gestational age >36wks
- š Any women with signs of respiratory distress or cardiac abnormality (labored breathing and edema)
- š If their conditions show no improvement on follow up.
  - c) Cases that are not referred should be treated as follows
- š 120mg iron + 800mg folic acid daily for 3 months in one dose or divided doses?
  - d) Follow up of cases treated for Anemia
- š One and four weeks after iron supplementation is initiated
  - e) Nursing intervention for iron deficiency anemia:

Advise the client that:

- Liver and red meats are the best sources of iron
- Iron absorption from plant sources can be maximized by eating them with a rich source of vitamin C or with red meat
- Iron absorption from plant sources is impaired when food is consumed with coffee and tea
- Take iron supplements as prescribed
  - f) Presumptive treatment for parasites in pregnant and lactating women is recommended to prevent anemia.

#### 1. Hook worm

1.1.

1.2.

- 1.3. In endemic areas with 20-30% prevalence or greater, give antihelmenthic treatment in the second trimester
- 1.4. In highly endemics areas with >50% prevalence, repeat antihelmentic treatment in the third trimester
- 1.5. Types of antihelmenthic treatment after first trimester:
  - a) Albendazole 400mg single dose

- b) Mebendazole 500mg single dose
- c) Levamisole 2.5mg/kg single dose, best if second and third dose repeated on

- Antacids can be taken for symptomatic relief but they may bind iron in gastrointestinal tract and excess use should be discouraged
- Eat small frequent meals and avoid liquids immediately before and after meals to avoid gastric distention
- Avoid coffee, high fat foods, and spices
- Advise not to lie down or bend over for tow hours after eating
- Avoid gas-forming foods.

### 5. Constipation

- Treat by increasing dietary fibers, fluid intake and exercise
   E.g. whole grains, legumes and fresh fruits and vegetables
- Drink 6-8 glasses of liquid daily
- š Encourage the client to try hot water with lemon or fruit juice on waking to stimulate peristalsis

#### 6. The role of nurses in the management of maternal malnutrition

#### The nursing process

It is a systematic, client-centered and goal oriented method of caring that provides a framework for nursing practice. Nurses should always use the nursing process to identify and solve a client's problem.

#### 1. Assessment

#### a. Subjective data

- š Asses 24-hour intake according to the daily food guide
- § Gastrointestinal side effects of pregnancy
- š Dietary changes made in response to pregnancy or diet-related complications of pregnancy
- š The frequency of eating; assess for periods of fasting
- Š Cultural, familial, religious, and ethnic influences on eating habits
- š The use of vitamin and/or mineral supplements
- š The client's nutritional knowledge and ability and/or willingness to implement dietary changes

- š The client's knowledge and plan regarding breast-feeding
- š The client's use of alcohol, tobacco, caffeine, drugs, and artificial sweeteners
- š Economic status

#### b. Objective Data

- š Height
- š Weight
- š Calculate BMI
- š Blood pressure
- š Hemoglobin and Hematocrit
- š Edema, pallor, etc.

6/00/413

## 2. Diagnosis

Š

Š Poor health seeking behaviors, as evidenced by a lack of knowledge of appropriate diet before pregnancy, during pregnancy and during lactation and a desire to learn

**SVIJGIJI** 

š Modify the diet as needed to avoid or alleviate nutrition related problems or complications of pregnancy

#### Client Teaching

Instruct the client and family

- š About the importance of adequate nutrition and weight gain for the betterment of maternal and infant health
- š About how to achieve nutritional adequacy by using the daily food guide for pregnancy
- š To take supplements only as prescribed by the physician because megadoses of some vitamins and minerals may cause fetal malformations
- š That cravings during pregnancy do not always have a physiologic basis; rather, they are likely to be influenced by culture, geography, social traditions, the availability of foods, and previous experience
- Š About how to modify her diet to alleviate or avoid nutrition related problems and complications of pregnancy

#### 5. Evaluation and Monitoring Progress

Evaluation is ongoing and monitors the patient for the following;

- Š Pregnant weight gain less than 1.5kg/month in the second and third trimesters (or less than 10.5kg gained over full course of pregnancy)
- š Food intolerances, especially lactose intolerance, and the overall impact on diet adequacy
- Š Ongoing compliance and tolerance of diet; evaluate adequacy and the need for further diet counseling

#### 3.2.10. Prevention of Maternal Nutritional Problems

Refer satellite module for Environmental Health technician.

## 3.2.11. Post test questions

Refer pretest questions

# 3.3. Satellite Module for Environmental Health Students on Maternal Nutrition

#### 3.3.1. Introduction

6/40/1/13

**Prevention of maternal malnutrition**: it is dietary practices and interventions directed toward the reduction of disease risk and/or improvement in health outcomes. It is a critical component of preventive medicine approach that seeks to prevent disease rather than treat the condition after it manifests clinically.

**SVIJGIJI** 

#### 3.3.2. Pretest

1.	Which one of the following microbial food poisoning shows the following signs and
	symptoms: fatigue, dizziness, double vision and muscle paralysis and cause death
	with short period of time?

a. Staphylococcus aurous

c. Salmonella

b. Clostridium botulinium

d. Environmental toxins

2. Which of the following is environmental toxin?

a. Zinc

c. Lead

b. Copper

d. All of the above

- 3. Sanitarians have paramount role in the prevention of maternal malnutrition, State some of the maternal malnutrition prevention measures.
- Explain clearly the different pre questions to be taken while processing foods starting from cultivation until consumption.
- 5. Describe the right procedure to be followed during dish washing with the appropriate temperature and detergents.

**SVIIGIIIII** 

## **Learning Activity:**

6/40/413

E.g. salmonolosis/ salmonella infection the Environmental Health technician can prevent or control it by protecting storage of food, thoroughly cook food, eliminate rodents, pets, and carriers, poultry, water and meat sanitation and advise not to eat raw beef.

## II. Educating the mother

E/10/1/13

- Ø Personal hygiene of food handler:-
  - To keep hazardous foods at the right temperature.
  - Adequate cooking of products to assure destruction of pathogenic organisms
  - Thorough washing and storage of fruits and vegetables.

**SVIJGIJI** 

Proper washing of equipment

#### C. lodine deficiency prevention

- š Educating to take iodized salt in their food.
- š Undergoing chemical analysis of water to check the concentration of iodine so those possible preventive steps will be taken.
- š Educating people to take iodized salt in their food.

## D. Vitamin A deficiency prevention

Since it is a one of a major disorders that affect the eye which leads to blindness the EHO/sanitarian should be actively involved in education of people, especially mothers in recognizing vitamin A deficiency as early as possible.

Horticultural development (Green yellow vegetables and fruits) that contains vitamin A should be cultivated & consumed.

Finally the environmental health officer is supposed to educate people about preservation of perishable foods as follows, depending on the availability of technology and resource.

- Fruits canning, bottling, drying, crystallizing refrigeration etc.
- Vegetables drying, canning, bottling, refrigeration
- Eggs refrigeration at less than 1°C
- Milk refrigeration, pasteurization, condensing etc.
- Fish salting, pickling, canning, freezing, chilling, and drying.
- Meat- salting, pickling, canning, freezing, chilling, drying

#### 3. 3. 5. Post test

(Referee to pretest)

[[P][0]]]

auliginin

# 3.4. Satellite Module For Medical Laboratory Technician Students on Maternal Nutrition

#### 3.4.1. Introduction

## Purpose of the module

This module helps laboratory technology students to know their specific tasks and roles in the diagnosis and management of maternal nutrition. The module is prepared with consideration of the tasks, roles and responsibilities of laboratory technicians with diploma. Moreover, all types of laboratory workers may find the module helpful.

#### Direction for using the satellite module

For a better understanding of this module the laboratory technology students are advised to follow the following directions.



3. Normal matured red blood cells are:

a. Discocytes

c. Megalocytes

b. Macrocytes

d. Microcytes

e. All of the above

4. List three biochemical compounds that can be tested in urine to evaluate maternal nutrition.

5. List two dominant malaria parasites that are more prevalent than the others in Ethiopia.

## 3.4.3. Learning objectives

After completion of this module students will be able to:

- Describe how to collect, handle and label blood, stool and urine specimens.
- Describe the concept of laboratory diagnosis associated with maternal nutrition.
- List the biochemical tests used in the diagnosis of anemia.
- Describe and demonstrate the red blood cell morphology.
- Classify anemia based on red blood cell morphology.
- Describe the laboratory diagnosis of blood parasites, intestinal parasites and common urinalysis tests used to evaluate maternal nutrition.

## 3.4.4. Learning activities: case study

Almaz Tesema is a 22-year –old pregnant woman who lives in Kolla Duba, a rural town, south west of Gondar town. She had a history of multiple emergency room visits for acute febrile illness and she had previously been found to have a positive blood smear test for plasmodium vivax. She had been told that she was slightly anemic and had been treated with iron periodically. Today the woman came to Kolla Duba Health center

## 3.4.5. Laboratory Investigations Associated with Maternal Malnutrition.

Depending upon the level of the laboratory various types of hematological, biochemical and parasitological investigations can be performed in the laboratory to evaluate maternal nutrition.

The most important laboratory tests used to investigate maternal nutrition are:

- 1. Hemoglobin determination
- 2. Packed cell volume determination
- 3. Red blood cell morphology
- 4. Serum protein determination
- 5. Serum glucose determination
- 6. Investigation for blood and intestinal parasites.
- 7. Urinalysis

#### **Blood collection**

- Š The proper collection and reliable processing of blood specimens is a vital part of the laboratory diagnostic process.
- š Blood is used:
  - Ø To assess the morphology of red blood cells
  - Ø To measure the hemoglobin content
  - Ø To measure the Hematocrit value (PCV)
  - Ø To evaluate protein and glucose
  - Ø To Investigate hemoparasites
- š Blood can be collected from capillary/ peripheral blood-micro blood samples and from venous.

## Hemoglobin determination

- š The hemoglobin content of blood may be estimated by several methods:
  - Ø By measurement of its color
  - Ø By measurement of its power to combine with oxygen or carbon monoxide
  - Ø By its iron content

**Note:** Students are advised to refer to common hematology textbooks for detailed understanding of each method and procedures in all cases of this satellite module.

Moreover, referral of specimens to the respective institutions for advanced tests is indispensable.

#### Determination of packed cell volume (PCV) or hematocrit (HCT)

The PCV, also commonly called hematocrit, is a measure of the ratio of the volume occupied by red blood cells to the volume of whole blood in a sample of capillary or venous blood. The ratio is measured after appropriate centrifugation and is expressed by a decimal fraction or as percentage.

There are two methods, micro hematocrit method and macro hematocrit methods. Although the macro Hematocrit method is recommended by the international council for standardization in hematology (ICSH) as an alternative method, it is no longer in routine use because of technical problems.

#### Serum protein determination

- Proteins are biochemical compounds with high molecular weight. They are present in the cytoplasm and cell membrane of all cells
- In disease conditions, both the total serum protein and the ratio of individual protein fraction may be changed independent of one another.
- Common methods for the determination of total proteins present in serum includes:
  - Ø Kjeldahel's method
  - Ø Kingsley's Biuret method
  - Ø Dye-binding method
  - Ø Electrophoresis

#### Serum glucose determination

Blood glucose concentration can be measured by:

- Alkaline ferric cyanide method
- Copper reduction method
- O-Toluidine method
- Glucostixs

## 3.5. Satellite Module For Health Extension Workers on Maternal Nutrition

#### 3.5.1. Introduction

The Health Extension Package is a newly designed program designed to deliver health services to the community. Health extension package students are expected to take courses that are important to the prevention of prevalent disease and problems in the country.

## 3.5.2. Purpose and use of the module

This module is prepared for health extension package students to equip them with the knowledge and practice on identification and prevention of common maternal nutritional problems.

## 3.5.3. Direction for using this module

For better understanding of the module, students are advised to follow these directions:

- Ø Do the pretest
- Ø Read the module thoroughly
- Ø Understand the contents of the module
- Ø Evaluate yourselves by doing the posttest.

## 3.5.4. Pretest for health extension package students.

- During assessment of maternal nutritional status we mostly focus on all of the following points except.
  - a) Weight

c) Hemoglobin

b) Height

- d) Race
- 2. Which micronutrient deficiency causes night blindness?
  - a) Iron

c) Vitamin A

b) lodine

d) Zinc

3.	Wł	nich of the foll	lowing is not a	a method to p	revent iron deficiency ane	mia?
	a)	Giving antihe	elmenthic	c) Inc	rease iron intake from die	t
	b)	Proper waste	e disposal	d) No	ne	
4.	The	following are	e causes of m	aternal malnu	trition <b>except:</b>	
	a)	Cultural malp	oractice		c. Lack of knowledge	
	b)	Infection		ALO.	d. None of the above	
5.	Whi	ich of the follo	owing is/ are o	cause/s for an	emia?	
	c)	Hook worm			c. Iron deficiency in diet	
	d)	Malaria			d. All of the above	
4.	Α١	woman in her	pregnancy sł	nould gain on	average:	
	a)	10.5 kg	b) 7.5 kg	c) 12.5 kg	d) 5 kg	
3.	5.5	. Learning	objectives			
Aft	ter c	comple				
					11 11 12 17 1 1 1 1 1 1 1 1 1 1 1 1 1 1	
					W SEC	70
				201		
		. G[4]		Wile.		
			4			

#### 3.5.7. Causes of maternal malnutrition

- Lack of knowledge
- Infection
- Cultural malpractices
- Poverty
- Manmade and natural calamites
- Social unrest (war)
- Poor food production
- Uncontrolled population growth
- Poor marketing, storage and distribution

## 3.5.8. Factors affecting Maternal Nutrition

#### 1. Culture and beliefs

- During period of fasting important nutrients are not consumed, such as animal products.
- Discrimination in food distribution among family members; adult males before females and feeding of children with leftover food.

**SVIIGIIII** 

## 2. Pregnancy and Lactation

6/40/413

The pregnant woman's diet should include a substantial increase in calories, protein,

#### 4. Economics:

The type and amount of foods consumed during pregnant and lactation depends up on the income of the family.

## 3.5.9. The Role of Maternal Nutrition in the Promotion of Maternal Health

The growth of the fetus can be regarded as a result of the interaction between its genetic potential and the intrauterine environment. Mothers who enter pregnancy with sound reproductive physiology, and who have not suffered ill health or nutritional deprivation in childhood,



 Take advantage of the client's high motivation during pregnancy to provide nutrition education for the family as well as for the pregnant woman.

#### 3.5.11. Common Maternal Nutritional Problems

- Protein energy malnutrition
- Iron deficiency
- Vitamin A deficiency
- lodine deficiency

#### 5.1. Protein energy malnutrition

It is due to deficiency of proteins, fat and carbohydrate

Consequences - Infection

- Ø Obstructed labor- how?
- Ø Maternal mortality
- Ø Low birth weight and IUGR
- Ø Neonatal and infant mortality

## 5.2. Iron deficiency

- Anemia is defined in first and third trimesters as a hemoglobin concentration less than 11gm/100ml or hematocrit less than 33% and in second trimester, hemoglobin less than 10.5gm/100ml or hematocrit less than 32%.
- It is the most common form of malnutrition
- It is the most common cause of anemia
- Other causes of anemia are parasitic infections and malaria
- Causes of dietary iron deficiency
  - Low dietary iron intake
  - Low iron bioavailability.
- Parasitic infections like Hookworm
  - Causes blood loss
  - Increase iron loss
- Malaria
  - Destroys red blood cells

- Leads to severe anemia
- Increases risk in pregnancy
- Consequences of maternal anemia
  - Maternal death
  - Reduced transfer of iron to the fetus
  - Low birth weight
  - Neonatal mortality
  - · Reduced physical activity and productivity
  - Impaired cognition

#### 5.3. Vitamin A deficiency

- Causes
  - Inadequate intake
  - Recurrent infection
  - Reproductive cycle
- Consequences
  - Night blindness
  - Maternal mortality
  - Miscarriage
  - Still birth
  - Low birth weight
  - Reduced transfer of vitamin A to fetus
  - HIV vertical transmission
  - Low vitamin A concentration in breast milk

## 5.4. lodine deficiency

- Causes include:
  - Living in the mountainous area where plant foods have inadequate iodine
  - Taking cassava tuber as a food with out detoxifying it and other Oxposure to chelating substances
  - Not eating (or "having access") to sea foods

- Consequences include:
  - Impaired cognition
  - Poor school performance
  - Endemic cretinism

#### 3.5.12. Assessment of maternal nutritional status

Power-type indices express weight relative to some power function of height or height relative to some power function of weight.

#### **Assessing PEM in women**

- Height less than 1.45m
- Weight less than 45kg
- BMI less than 18.5 (thinness)
- Pregnant weight gain less than 1.5kg/month in the second and third trimesters (or less than 10.5kg gained over full course of pregnancy)

Body Mass index =  $Wt/(Ht)^2$ 

Table: 5. The BMI and recommended weight increase during pregnancy

Pre pregnancy BMI	Recommended total gain (kg)
Low (BMI < 19.8)	12.5 – 18
Normal (BMI 19.8 – 26)	11.5 – 16
High (BMI > 26 - 29)	7 – 11.5
Obese (BMI >29)	< 7

#### **Common indicators**

- Edema
- Dyspigmentation of the hair
- Angular Stomatits
- Corneal lesions
- Swelling (enlargement) of glands
- Xerosis, etc.

## **Key interventions to improve Maternal Nutrition**

Improving Maternal Nutrition

• Ensure access and consumption of salt fortified with iodine in every household

auligiiii

- Distribute a high dose of vitamin A within six weeks after delivery
- Distribute iron supplements during the last six months of pregnancy
- Delay first pregnancy
- Increase birth intervals

6/00/413

- Increase food intake during pregnancy and lactation
- Access to labor saving devices

#### Vitamin A

Target Group Dosage IU Frequency

Post partum women 200, 000 within 45 days after delivery

#### 3. Control of Anemia:

Key messages:

Supplementation of women and children with iron and folate.

Group Iron-folic acid doses Duration
Pregnant and Iron: 60 mg /day six months during Pregnancy
Lactating women Folic acid; 400mg/day
Adolescents Iron: 60 mg /day
Folic acid; 400mg/day

- Advise on iron rich foods
- De-worming for pregnant women and children (Twice/year)
- Take a single dose of albendazole (400mg) or a single dose of mebendazole (500mg) in the second trimester of pregnancy as a treatment of hookworm. If hookworms are highly endemic (>50 percent prevalence), take an additional dose in the third trimester of pregnancy.
  - Malaria control
     Prescribe and make accessible anti-malarial curative and/or prophylactic drugs for pregnant women (according to local recommendations)

## 4. Control of Iodine Deficiency Disorders:

Key messages

Access and consumption by all families of iodized salt

## lodine capsule

Dosages are: One Capsule for pregnant women

Two Capsules for women in the reproductive age

#### Universal Iodization

IDD can be eliminated by daily consumption of iodized salt. Salt is used universally by all age, socio-economic, cultural, and religious groups throughout the year. Iodized salt is both a preventive and curative measure for iodine deficiency and is the most effective, low cost, long-term solution to a major health problem.

#### Supplementation of Iodine capsules

lodized salt should be used on a daily basis in an iodine deficient environment and the daily requirement for adults is 150 micrograms.

How the Essential Nutrition Actions expands coverage of nutrition support in the health sector:

### Critical contact points in the lifecycle

#### 1. During Antenatal Care

- Pregnancy: Tetanus toxoid
- Antenatal visit, Iron/Folic Acid
- De-worming
- Maternal diet
- Exclusive breast feeding
- Risk signs, family planning, sexually transmitted infection prevention
- Safe delivery
- lodized salt

#### 2. Delivery, Safe delivery,

- Exclusive Breast Feeding
- Vitamin A, Iron/Folic Acid
- Diet, Family Planning and Sexually Transmitted Infection, Referral

#### 3. Postnatal and Family Planning:

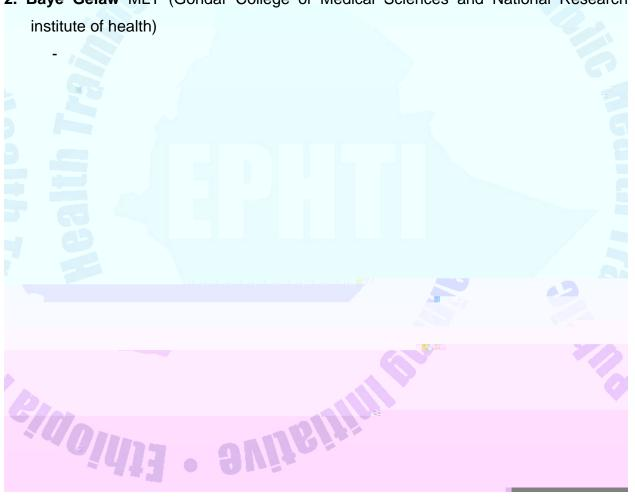
- Exclusive Breast Feeding, Diet, Iron/Folic Acid
- Family Planning, Sexually Transmitted Infection prevention
- Child's vaccination

#### 4. Immunizations:

- Vaccination, Vitamin A
- De-worming
- Assess and treat infant's anemia
- Family Planning, Sexually Transmitted Infection prevention, Referral

## **UNIT FOUR BIBLIOGRAPHY**

- 1. Melkie Edris Yusuf B. Sc. in public Health Gondar Public Health college, Addis Ababa University, M.Sc. in Applied Human Nutrition University of Nairobi, Kenya, Associate Professor of Nutrition in the University of Gondar Currently I am coordinating the Health Officer Training Programme.
- 2. Baye Gelaw MLT (Gondar College of Medical Sciences and National Research institute of health)



## **REFERENCE**

- 1. Steven G. Gabbe Obstetrics, normal and problem pregnancy, maternal nutrition in pregnancy. Third edition 175-176 1996.
- Greogy and Resnik Maternal and fetal medicine, maternal nutrition Third edition 162-169 1994
- 3. Williams obstetrics maternal nutrition 21st edition 230-244 1997
- 4. J.A. salvato, Environmental Engineering and Sanitation: 3<sup>rd</sup>- edition; John wholly and son inc 1992.
- 5. Adrianne Bendich <u>"Preventive nutrition"</u> The comprehensive Guide for Health professional, second Edition, Hunane press, and 2001.
- 6. B, Tefera, <u>Human Nutrition for students Health sciences</u> (lecture note) Jimma university 2002.
- 7. Ruth F. Craven, Ea.tal (1996) Fundamentals of Nursing (Human Health and Function), 2<sup>nd</sup> edition
- 8. Suzane C. Smeltzer. Ea.tal, (1995), Medical Surgical Nursing, 8<sup>th</sup> edition
- 9. Susan G. Dudek, Nutrition Handbook for Nursing Practice, 3<sup>rd</sup> edition
- 10. Module on food and Nutrition for masters in public Health modular Teaching for diploma program, Gondar university, Melkie Edrie July 20, 2004
- 11. The science of food. An introduction to food science, Nutrition and Microbiology, 2<sup>nd</sup> editi P.M. Gaman and K.B. Sherrington, peramon presb
- 12. Nutrition Essentials. A Guide for health managers WHO 1999.
- 13. National Guidelines for control prevention of micronutrient deficiencies, Federal ministry of Health, Family Health depactun Ethiopia June 2004.

herW3 >>BDC 0 Tw 7.98 0 Tw 7.98 0 0 7.98 90 360.72 on 8 01oc9c01E 572 34  $\Gamma$  /54 449.OC ote0

- 14. Belachew T., Legesse W, Asres T., Tigabu T., Tiku S., Kebede E., Demen G., and Haile M. Module on Micronutrient deficiency for the Ethiopian Health Center Tem. Jimma University 2004.
- 15. Sahlemariam Z. Hematology for Medical Laboratory Technology students. Jimma University 2002.
- Damcha G. Clinical chemistry principles, procedures and interpretation. Addis Ababa 1997.
- 17. Cheesbrough M. District Laboratory practice in tropical countries Volume I and II. Cambridge University press 1998.
- 18. D.A.A. Mossel, J.E.C. corry, C.B. struiJK and R.M. Baird. Essentials of microbiology of food. Britain book craft(bath) LtD 1995.
- 19. M.R. Adams and M.O.Moss. Food microbiology, Royal society of chemistry 1995.
- 20. Cheesbrough M.Medical laboratory manual for tropical countries- volume II. Tropical health technology and Butter worth- Heinemann 1985.

**SVIIGIIII** 

6/40/413