**LECTURE NOTES** 

Health Science Students

# Maternal and Child Health Care



Mesfin Addisse, M.D., M.P.H.

University of Gondar

In collaboration with the Ethiopia Public Health Training Initiative, The Carter Center, the Ethiopia Ministry of Health, and the Ethiopia Ministry of Education

January 2003



Funded under USAID Cooperative Agreement No. 663-A-00-00-0358-00.

Produced in collaboration with the Ethiopia Public Health Training Initiative, The Carter Center, the Ethiopia Ministry of Health, and the Ethiopia Ministry of Education.

#### Important Guidelines for Printing and Photocopying

Limited permission is granted free of charge to print or photocopy all pages of this publication for educational, not-for-profit use by health care workers, students or faculty. All copies must retain all author credits and copyright notices included in the original document. Under no circumstances is it permissible to sell or distribute on a commercial basis, or to claim authorship of, copies of material reproduced from this publication.

#### ©2003 by Mesfin Addisse

All rights reserved. Except as expressly provided above, no part of this publication may be reproduced or transmitted in any form or by any means, electronic or mechanical, including photocopying, recording, or by any information storage and retrieval system, without written permission of the author or authors.

This material is intended for educational use only by practicing health care workers or students and faculty in a health care field.

# Preface

I have been teaching Maternal and Child Health course, for Health



Assignments and topics for group discussions are given after the major topics and students have to discuss it in class after submitting their assignment paper. Other relevant and important topics will be raised ingroup discussion. I have initially prepared this lecture note to be use mainly by health Office students. But Medical students can use it, even though they do not have aseparate MCH class. If the curriculum improves in terms of credit hour it is possible to improve the content of this lecture note by addressing questions like abuse, violence, disability etc.



# Acknowledgments

I want to thank the Carter Centre for helping me, through the Ethiopian Public Health Imitative, in preparing this lecture note. I want also to thank members of the Department of Community Health whom I took parts of Maternal and Child health notes such as School health services, which I



# Contents

TOPIC P	AGE			
Preface	i			
Acknowledgment	iii			
Table of Contents	iV			
Abbreviations	iii			
CHAPTER ONE INTRODUCTION				
1.1. Justifications for the provision of MCH Care	1			
1.2. Objectives of the MCH program in Ethiopia	Objectives of the MCH program in Ethiopia 5			
1.3. Strategies of MCH programme in Ethiopia	5			
1.4. Learning objectives	6			
CHAPTER TWO MATERNAL HEALTH PROBLEMS				
2.1 Learning objectives	7			
2.2. Maternal mortality	10 🟅			
2.3. Factors Affecting Health Status of mothers	31			
CHAPTER THREE MATERNAL HEALTH SERVICES				
3.1. Learning objectives	32			
3.3. Family planning services	-33			
3.4. Antenatal care service	38			
3.5. Delivery care service	49			
3.6. Postnatal care service	50			
3.7. Summary on major causes of maternal				
mortality and services to be delivered	51			

#### CHAPTER FOUR CHILDREN'S HEALTH PROBLEMS


4.1.	Learning objectives	54
4.2.	General consideration	54
4.3.	Perinatal mortality	57
4.4.	Childhood problems (selected)	60

#### CHAPTER FIVE HEALTH SERVICES FOR CHILD CARE

5.1.	Learning objectives	66		
5.2.	General consideration	66		
5.3	Screening Growth monitoring	67		
5.4.	Growth monitoring	72		
5.5.	School health services	79		
5.6.	Adolescent health care	83		
CHAPTER SIX BREASTFEEDING AND WEANINING FOOD 85				
REFER	ANCE	88		
Mukeatth 1	EPHTI	Alth 7		

# Tables and Figures

- Selected measures of maternal, total fertility rate, and life Table1. time risk of maternal death by region and sub region
- Table 2. MOH recommended immunization schedule
- Figure one: Common causes of maternal mortality



# Abbrevations

ANC	-	Ante Natal Care
APH	-	Ante Partum Haemorrhage
ARI	-	Acute respiratory Infection
CBD	-	Community Based Distribution
CMR	-	Child Mortality Rate
CPR	-	Contraceptive Prevalence Rate
EPI	-	Expanded Programme On Immunisation
FGM		Female Genital Mutilation
FP	lin-	Family Planning
IMR 🌏	7.	Family Planning Infant Mortality Rate
lbw 🚫	2	Low Birth Weight
мсн	-	Maternal and Child Health Care
MMR 🧾	-	Maternal Mortality Rate
MOH -	Ministry	/ Of Health
ORT	6.4	Oral Rehydration Therapy
РНС	6 d	Primary Health Care
PNC	-	Post Natal Care
PNM	-	Peri Natal Mortality
РРН	<u>.</u>	Post Partum Haemorrhage
RSS		Risk Sc3TO
- T. 1954		
	901	

# CHAPTER ONE

## Introduction

Maternal and child health (MCH) care is the health service provided to mothers (women in their child bearing age) and children. The targets for



deaths. They result "from obstetric complications of the pregnant state (pregnancy, labour, and puerperium), from intervention, omissions, incorrect treatment, or from a chain of events resulting from any of the above.

Most pregnant women in the developing world receive insufficient or no prenatal care and deliver without help from appropriately trained health care providers. More than 7 million newborn deaths are believed to result from maternal health problems and their mismanagement.

Poorly timed unwanted pregnancies carry high risks of morbidity and mortality, as well as social and economic costs, particularly to the adolescent and many unwanted pregnancies end in unsafe abortion. Poor maternal health hurts women's productivity, their families' welfare, and socio-economic development.

Large number of women suffers severe chronic illnesses that can be exacerbated by pregnancy and the mother's weakened immune system and levels of these illnesses are extremely high.

Infectious diseases like malaria are more prevalent in pregnant women than in non-pregnant women (most common in the first pregnancy). In addition, an increasing number of pregnant women are testing positive for the human immunodeficiency virus. In Sub-Saharan Africa, 3 million women are estimated to be infected with the AIDS virus and a woman with HIV has a 25 to 40 percent chance of passing the infection on to her fetus in the womb or at birth.

Many women suffer pregnancy-related disabilities like uterine prolapse long after delivery due to early marriage and childbearing and high fertility.

Nutritional problems are severe among pregnant mothers and 60 to 70 percent of pregnant women in developing countries are estimated to be anaemic. Women with poor nutritional status are more likely to deliver a low-birth -weight infant.

Majority of perinatal deaths are associated with maternal complications, poor management techniques during labour and

delivery, and maternal health and nutritional status before and during pregnancy.

The large majority of pregnancies that end in a maternal death also result in fetal or perinatal death. Among infants who survive the death of the mother, fewer than 10 percent live beyond their first birthday.

Ante partum haemorrhage, eclampsia, and other complications are associated with large number of perinatal deaths each year in developing countries plus considerable suffering and poor growth and development for those infants who survive.

Development impairments among children due to poor management during labour and delivery.

Low birth weight babies. Because many women are fed less, marry early, carry a heavy workload, and spend a considerable portion of their lifespan in pregnancy and lactation, they are exposed to persistent low nutritional status and high-energy expenditure. This



program interventions that are likely to reduce maternal and child morbidity and mortality.

These outlined issues do not only show the importance of MCH care to the health of mothers and children or their immediate problems. Rather, they show the role and necessity of MCH care in the welfare of the family, the community and the country as a whole. Thus, MCH care an issue that has to be addressed in terms of national productivity and futurity of a country.

The specific objectives of MCH Care focuses on the reduction of maternal, perinatal, infant and childhood mortality and morbidity and the promotion of reproductive health and the physical and psychosocial development of the child and adolescent within the family.

#### 1.2 Objectives and Targets of WHO

- 1. To reduce maternal morbidity and mortality due to pregnancy and child birth
- 2. To reduce morbidity and mortality due to unsafe abortion
- 3. To reduce perinatal and neonatal morbidity and mortality
- 4. To promote reproductive health awareness for young children
- To increase knowledge of reproductive biology and promote responsible behaviour of adolescents regarding contraception, safe sex and prevention of sexually transmitted infections.
- To reduce the levels of unwanted pregnancies in all women of reproductive age.
- 7. To reduce the incidence and prevalence of sexually transmitted infections, in order to reduce the transmission of HIV infection.
- 8. To reduce the incidence and prevalence of cervical cancer
- 9. To reduce female genital mutilation and provide approparaite care for females who have already undergone genital mutilation
- 10. To reduce domestic and sexual violence and ensure proper mananagment of the victims.

#### 1.3 Objectives of the MCH program in Ethiopia

General Objective: To improve maternal and child health services in order to decrease maternal and childhood morbidity and mortality

#### **Specific Objectives**

To provide primary health care services

To extend integrated MCH services into the rural areas.

To prevent malnutrition and infection among mothers and children through education in health and nutrition

To promote the use of safe water, sanitation and immunisation

To promote supply and promote effective FP programmes.

To provide services at a cost commensurate with the financial, material and manpower resources of the country.

To initiate, develop and co-ordinate operational and other relevant research in MCH.

#### 1.4 Strategies of the MCH Programme

The health services at all levels, including the CHS shall carry out

integrated services. Health education programmes are to be included.

The health services shall be continually expanded

The skills and knowledge of the health personnel shall be constantly improved.

- a. Adequate emphasis on MCH shall be ensured in the curricula of health workers.
- b. An adequate number of health workers for the various levels shall be trained.
- c. Textbooks, manuals and other reference materials will be distributed to all health institutions.
- d. Knowledge shall be continuously upheld through appropriate training and supervisory activities.

Revision and improvement of the referral system

Co-ordinate with other organisations and institutions involved in activities related to MCH.

To engage the participation of the agricultural extension workers and the Ethiopian Nutrition Institute in the promotion of the production and utilisation of supplementary feeding mixes.

Promote community participation and involvement as an essential component of the MCH Programme.

Seek resources for the expansion of services from the government and Non-Governmental Organisations.

Manpower training and research should be carried out whenever necessary and feasible. Regions should develop their respective in service training capability and implement a training programme to develop and upgrade the skill and knowledge of the health workers.

#### 1.5 Learning Objectives

Understand the importance and role of MCH care

Outline the objectives of the MCH programs

Describe major health problems of mothers and children

tder Eilfyidpe 112 to 05 Tt Destay for each den this TB 200 gn 7 z 10.02 availa. 76. m8 0 0 7.

# CHAPTER TWO

## **Maternal Health Problems**

#### 2.1 Learning Objectives

Understand the magnitude of maternal health problems Describe the factors that affect the health of mothers Describe maternal mortality Outline the major causes of maternal mortality Understand effects of maternal health on children, family and community

#### 2.2 General Consideration

More than 150 million women become pregnant in developing countries each year and an estimated 500,000 of them die from pregnancy-related causes. Maternal health problems are also the causes for more than seven million pregnancies to result in stillbirths or infant deaths within the first week of life. Maternal death, of a woman in reproductive age, has a further impact by causing grave economic and social hardship for her family and community. Other than their health problems most women in the developing countries lack access to modern health care services and increases the magnitude of death from preventable problems.

#### 2.3 Factors Affecting Health Status of Mothers

The major determinants of maternal morbidity and mortality include pregnancy, the development of pregnancy-related complications, including complications from abortion and, the management of pregnancy, delivery, and the postpartum period. However, a lot of factors contribute to the low health status of women in the developing countries including Ethiopia. These factors include:

7

Socio economic development of the country has serious Impact on morbidity and mortality.

Poor agricultural development results in inadequate household food and has direct influence on nutritional status of mothers.

Maternal death often has a number of interlined causes, which may start as early as birth or in early childhood. For example, a girl who is not fed properly during her early years will be stunted and therefore more likely to have obstructed labour. Also, a woman's risk of dying from infection and haemorrhage is increased considerably when being malnourished.

Poor sanitary environment, poor housing, unsafe and inadequate water, adverse social and physical environment.

#### Access to health services.

Lack of access to modern health care services has great impact on increasing maternal death. Most pregnant women do not receive antenatal care; deliver without the assistance of trained health workers etc. Less than 10% of women in Ethiopia and many countries of Africa & Asia get Family planning services.

#### Access to education

In many countries women have poor education and 2/3 of illiterate adults are women. Poor education of women has to be given serious consideration. Because denial of education indicates that women are denied the role they can play in decision-making and decreases the extent of contribution to their lives, family and community. Education is proved to have significant effect on women's health and reproductive behaviour through its influence on age at marriage, contraception and health care use, and awareness of risks and danger signs.

Women's reproductive and health behaviour.

Reproductive and health behaviour involves, for example, the age at which a woman becomes pregnant, whether the pregnancy is wanted, and what kind of health care the woman seeks.

Access to and control of income and resources

Women's income, access to household resources, and power to make decisions influence their ability to seek and utilize health services.

Political commitment

Political commitment is crucial to allocate the available resources and to provide services which are accessible to those most in need.

Low social status of women

The health and well being of women is related and highly influenced with their social status.

"Poor, Powerless, Pregnant" This is the status of women as labelled by a global survey in 1988.

Large number of women (about 50%) and girls in the world live under conditions that threaten their health, deny them a choice about child bearing, limit their educational attainment, restrict their economic participation and fail to guarantee them equal rights as

compared to men.

Low social status leads to sever burden & over work (Conjugal, maternal, domestic, and professional) exposing to physically demanding activities.

Although all factors in the framework are likely to influence maternal morbidity and mortality as well as the health all women (and newborns), some have greater impact in the short term, particularly on the incidence of maternal death.

It is always important to address the above-mentioned factors, as women need to be physically, mentally & socially healthy to fulfil

Maternal mortality constitutes a small part of the larger maternal morbidity and suffering, because for every maternal death there are a lot of women suffering from acute and chronic illnesses during pregnancy, delivery and 6 weeks after.



**Table1** Selected Measures of Material mortality, Total fertility rate and life timerisk of maternal death by Region and Subregion

#### **Maternal Mortality**

#### **Region/ subregion**



Infection

Hypertensive disorders of pregnancy

Obstructed labour

Abortion

#### Hemorrhage (25%)



Non-involution of the uterus

Haemorrhage is more common among multiparous women, following

- Unsafe abortion
- In cases of antepartum haemorrhage
- Prolonged labour
- Retained placenta and it is also common among women with a history of problems in delivering the placenta.

As stated before largely most problems are preventable. This point is very Convincing when one sees the major predisposing factors for both ante partum and post partum haemorrhage

#### Predisposing cause for Ante partum haemorrhage

1

- Placenta praevia
- Common in multiparity
- Increases with age
- Scarred uterus
- Multiple pregnancy

#### Predisposing cause for abruptio placenta

Common in patients with hypertension

Trauma

Injuries to abdomen

Excessively hard work

**Emotional trauma** 

#### Predisposing cause for Post partum haemorrhage

Atonic uterus

History of post prtum haemorrhage, increased chance for recurrence

High parity

Multiple pregnancy

Anaemia – causing poor contraction

Prolonged labour

Trauma - this can show quality of care

Ē

Most primary postpartum haemorrhage results either from failure of the uterus to contract and remain contracted or from retained placenta (partial or complete). WHO has recommended that midwives be trained to perform manual removal of the placenta, because the results in terms of blood loss, infection and mortality are best when this is done within an hour of delivery.

As the predisposing cause show virtually all are preventable with proper and regular antenatal care followed by proper management during delivery and soon after.

#### 2.2.2.2 Infection

Infection is prevalent among the disadvantaged and risk increases by factors like anaemia, malaria, goitre, and malnutrition. Maternal infection is a serious problem as a result of the vicious cycle caused by low caloric intake, heavy workload and infection.

It is also compounded by pregnancies at young age and too many pregnancies too close together.

Poverty also perpetuates the problem through illiteracy, poor sanitation, inadequate housing (crowding), and Inadequate and unsafe water.

#### a. Puerperal Sepsis

Puerperal sepsis occurs following long and complicated deliveries and it is rare in uncomplicated spontaneous

Prolonged labour (the larger it lasts the greater the risk)

Duration of ruptured membrane before delivery (increase chance of

the liquor to become infected)

Use of Instruments to assist delivery

Trauma

Caesarean section specially in ruptured uterus

Pre-existing genital and reproductive tract infections

sed .. Those who survive infection face increased risk of

Pelvic inflammatory disease

Infertility, and

Ectopic pregnancy

#### Effective strategies to prevent sepsis include:

Improvement in standards of hygiene in routine care.

Keeping interventions and vaginal examinations to a minimum

Provision of "clean delivery" for all women. Basic aseptic technique is



Early detection and timely use of antibiotics for postpartum sepsis reduces the risk of mortality or long-term sequelae.

Therefore, educating trained birth attendants, women, their families, and community health workers to recognize the early signs of sepsis and seek medical care may be lifesaving. Scheduling timely postpartum visits may also be useful. Postpartum care to detect infection is as important for those who deliver in institutions as it for those who deliver at home. Women in hospitals are often discharged within less than two days, so that the first signs of infection may only appear after they have left.

#### b. Malaria

Malaria is cause of severe under weight during birth and 3 million infants are affected in Africa. It is common at first pregnancy.



Still birth Poor foetal growth Pre term labour Low birth weight (serious effect on infancy)

When anaemia is severe pregnant mothers face (directly) congestive heart failure and haemorrhage (indirectly). This can happen in 3-9% of pregnant mothers. In moderate cases of anaemia there will be poor ability to recover form haemorrhage and infection

c. Hepatitis

**Hepatitis A** is related with socio economic status and usually women of low socio economic status (SES) are susceptible as a result of poor hygienic conditions. Faecal contamination of food & water are responsible as the mode of transmission.

Incidence during pregnancy increases two times and pregnant are more seriously ill and likely to die than non-pregnant women. In Ethiopia it is reported as one of the major causes of maternal death due to infectious diseases. Premature labour, liver failure, and sever haemorrhage are common complications of severe hepatitis.

d. Sexually Transsimited Diseases and Pelvic Infections

Sexually transsimited diseases and pelvic infections have grave consequence on mother and child. They can result from

Sexual activity

Poor obstetric and gynaecological practices specially associated with Induced abortion, spontaneous abortion and childbirth

Fatality depends on the type of organism and the organs affected. Its effects and complications include:

Tubal scarring leading to infertility Ectopic pregnancy Spontaneous abortion

Pre mature rupture of membrane

Congenital anomalies such as blindness, and mental retardation etc.

#### e. Acquired Immuno Deficiency Syndrome (AIDS)

The spread of AIDS is increasing and rapid specially in sub-Saharan Africa and other developing countries putting stress on the already strained health care system.

Magnitude

According to the WHO estimate16,000 people are infected every day and there are 3 million infected women and it is becoming a serious threat and alarmingly increasing in pregnancy. In countries like Rwanda 18.30% of women who came for Ante Natal Care were found to be HIV positive in a routine screening. This condition is further aggravated as a woman with AIDS has a 25-40% chance of passing on HIV in the womb or at birth (the number of children born with HIV is reported to be 3.8 million).

The Ministry of Health reported that chance, of transmitting in the uterus, for an Ethiopian woman is 35%.

With the current state of spread and infection rate, in few years time, AIDS is expected to be the major cause of maternal mortality.

Poverty is also related with AIDS and as a cause of death. Some of the reasons are:

Poor health care

Poor availability of drugs for protection of immunity and increasing survival Immunity

Crowding (increases transmission)


Malnutrition further lowers immunity for common diseases like water borne infections etc.

The following statement clearly reflects the current state of poverty in the developing countries and their inability to combat AIDS.

# If the cure for AIDS were a single glass of clean water most of the HIV positive people in Africa would still be dead.

#### Prevention

There is an urgent need for increased understanding of magnitude



be alert as most of the patients are very young, short-statured. primipara coming from rural areas where health services are scarce.

#### 2. Problems of Fistula

One of the worst consequences of childbirth vesico-vaginal fistula (VVF) or holes that develop between the vagina and urinary tract and/or rectum. VVF is commonly due to obstructed labour, which is most common among women

Who are stunted due to chronic malnutrition or untreated infections in childhood and adolescence, or

Among women experiencing their first pregnancy at a young age, prior to complete pelvic growth.

Women who suffer VVF continuously leak urine, and sometimes feces. They typically become social outcasts; divorced and rejected, they often travel long distances in search of treatment. The prevalence is particularly high in sub-Saharan Africa.

In Ethiopia, the Fistula hospital has done 15,000 repairs in about 25 years.

In India, the numbers are decreasing with the development of peripheral maternity services and improved communications. Community awareness and support for transfer of women in prolonged labour is crucial in decreasing the prevalence of obstructed labour.

Serious problems are encountered by most women after developing fistula. The problems range from rejection by husbands, and ostracised by their community for life if untreated to self-loathing

# 2.2.2.4. Hypertensive Disorders of Pregnancy (Toxaemia of Pregnancy)

These include eclampsia and pre-eclampsia, which are occurring only during pregnancy (after 20 weeks gestation) as a result of pregnancy-

induced hypertension.

Early stage pre-eclampsia, characterized by high blood pressure, generalized edema (swelling), and excess protein in the urine, may arise in the second or third trimester and is most common among primiparas. Eclampsia is characterized by very high blood pressure, convulsions, and possible cerebral haemorrhage. Untreated pre-eclampsia leads to eclampsia in less than 1 percent of pregnant women, but the condition is serious and the outcome poor. Immediate transfer and treatment, including expedited delivery, are required.

Between 5 and 17 percent of eclampsia victims die, and those who survive may suffer paralysis, blindness, or chronic hypertension and kidney damage.

Eclampsia can happen at any time during the latter part of pregnancy, it can and often does result in fetal death or the birth of a premature infant at high risk of death. Hypertension and pre-eclampsia can also result in low-birth-weight infants or fetal death.

The detection and management of hypertensive disorders of pregnancy depend on a continuum of services from prenatal care through routine and emergency care around the time delivery.

Much of the reduction in fatalities in industrialized countries may be attributed to improved medical support for the critically ill patient and the increased use, effectiveness and safety of methods of expediting delivery, including induction of labour and operative delivery.

The most basic requirement for adequate attention to hypertension in pregnancy is blood pressure monitoring by trained personnel during prenatal care. The serial measurement of blood pressure is not always simple, but it is an important measurement. Training of health care providers to take blood pressure measurements in a reliable, unbiased fashion can be difficult. In-service training to maintain accuracy in

recording measurements and intelligent interpretation of results and subsequent diagnosis are important factors in the prevention of eclampsia.

In addition, community education should be conducted to improve knowledge of the danger signs of severe pre-eclampsia and the importance of seeking care immediately in the case of convulsions. Where blood pressure screening is not possible, use of other indicators for referral should be explored. For example, urine dipsticks can be used to screen for protein urea, and indicator of pre-eclampsia. Preeclampsia, if it is not treated and recognised early it can prognoses to eclampsia, the severe form.

Hypertensive disorders of pregnancy can be superimposed on essential hypertension and are common

In primigravida - specially teenage mothers and in women over 35 years

During multiple pregnancies

When there is a new partner

Conditions that increases the rate of maternal death due to unrecognised toxaemia include:

Low socio economic status

Lack of public health care

Lack of prenatal care etc.

2.2.2.5. Abortion


#### A. General Consederation

Abortion Is termination of pregnancy before the foetus is capable of extra uterine life.

Depending on the cause abortion is classified

1. Spontaneous abortion (commonly known as miscarriage) which is unprovoked termination of pregnancy

- 2. Induced abortion due to deliberate interference. It can be performed either
  - a) In accordance with legal sanctions
  - b) Out side of the law
- 3. Therapeutic abortion, which is performed exclusively for medical reasons specially when
- a) Danger to mother's health is high if pregnancy continues
- b) If foetus is threatened with congenital and genetic abnormalities





In many developing countries, for young boys and girls there is less access to relevant information about reproductive health and less or no access to contraception



F. Strategies to Combat Abortion Related Morbidity & Mortality

Improving family planning services bring dramatic change By increasing CPR Chile and Mexico decreased abortion related mortality to 42 from 118/100,000 and by 50% respectively. Education and counselling helps to decrease unwanted children.

Unwanted pregnancy - causes psychosocial problems even when pregnancy is terminated. It can cause rejection of Infant, baby battering, baby dumping & infanticide.

## (Un wanted pregnancy could be caused due to failed contraceptive)

Family life Education (even during abortion procedure)

a) Adolescent

Access to information is very minimal for adolescents due to illiteracy and taboos which make it difficult to talk about sex with parents (even parents are the least informed in many circumstances). Sex education in the carricula and such an intervention needs the co-operation of all concerned

b) Married women: - to increase control on their reproductive role.

c) Single mothers:- as this group faces the worst consequence of law status of women in addition to having children with no job or support

Counselling regarding termination of pregnancy

- a) With married women about gestational age and
- b) In the case of adolescent pregnancy with parents or relatives
  Contraception and follow up after abortion both for induced
  & spontaneous.






During delivery upward episiotomy to divide the labia. Morbidity days of hospitalisation are very high

## 2.3 Assaingment and Group Discussion

- 1. Past nutritional deficiency is an important factor for obstructed labour? Why?
- 2. Maternal mortality shows greater disparity between developed and non-developed countries than most other health indicators. What do
- 3. Maternal mortality in developing c




# CHAPTER THREE

## **Maternal Health Services**

#### 3.1. Learninning Objectives

Identify the health services available for mothers Describe the objectives of FP, ANC, Delivery, PNC



Prevention of maternal morbidity and mortality

Recognition and treatment of complications as they arise, and

The promotion of the health of the mother and the newborn.

## 3.3. Family Planning Services

#### 3.3.1. General Consideration

Family Planning is a means of:

Promoting the health of women and families and part of a strategy to reduce the high MMR, IMR, and CMR.

Preventing maternal mortality by reducing exposure to pregnancy and therefore to risks associated with pregnancy and childbirth in the event of wanted births

Preventing pregnancy and abortion when pregnancy is unwanted. Based on the above factors family planning programmes can be taken as the means to offer the service, to all who desire it, the opportunity to determine when to have children, the number of their children and spacing of births.

Accordingly Information about FP should be made available in order to promote access to FP services to all individuals desiring them. Many reports indicate that contraceptive prevalence often rises among older, higher parity women, or those at greatest risk of abortion. There is also a high prevalence in contraceptive use among more educated, urban women with better access to services.

Even though family planning programs have raised awareness and contraceptive use throughout the developing world, there is considerable unmet need for contraception. In many of developing countries it was found that between 10 - 40 percent of married women of reproductive age want to avoid a birth but are not using any type of contraceptive methods.

# 3.3.2. Objectives, Strategies and Service Modalities of FP (Ethiopia)

The objectives are to

Limit the size of a family

Adequately space children

Decrease maternal and child morbidity and mortality due to

unwanted pregnancies

Help infertile couples to have children

In Ethiopia, as part of family planning service strategies, all health institutions (rural, urban, government and, private) are expected to provide family planning services.

The delivery modalities which the Minstry of Health is using are:

Community Based Distribution Services (CBD)

Facility Based

Work based services

**Outreach Services** 

Social marketing

## 3.3.3 Eligibility

Family planning services for whom?

Any person male or female who can conceive or cause conception regardless of age or marital status is eligible for family planning services including family planning counselling and advice.

## 3.3.4. Justifications for the Provision of FP Services

Decrease fertility rate, population growth Reduce maternal deaths by spacing or preventing pregnancy. It is reported to bring 20% reduction in maternal deaths Reduce too early, too late, too close too many pregnancies Reducing risk of unwanted pregnancies and illicit abortion Brings Immense benefits to children. It helps to avoid closely spaced, frequently ill children, LBW new borns, and, slow growth of children Improve family welfare Increase sustainable growth and decrease dependency ratio

Help infertile couple

## 3.3.5. Types of Family Planning Methods

# ethods Natural methods Breast feeding as a contraceptive Abstinence Withdrawal (Coitus interrupts) Periodic abstinence methods or safe days **Technical methods NIN** Hormonal methods Mechanical and chemical methods Post coital contraception Permanent contraception Female sterilisation Male sterilisation

Family planning choices are often the first element of primary health care that can be made available in a resource poor setting. Provision of basic non-clinical contraceptives requires minimal skill and can be handled by community-based providers with appropriate training.

The risk/benefit ratio of using methods such as oral contraceptives is in favour of nearly all women in such a setting, and a variety of costeffective, distribution systems can be set up, from social marketing to community-based distribution programs focused on vulnerable groups.

Methods vary in their clinical effectiveness, and couples vary in the degree to which they make proper use of them. There has been a gradual shift toward more effective and more long-term methods, especially sterilization. Worldwide, female sterilization is the leading method and now accounts for about half of all contraceptive use, but regional comparisons show substantial variations in method acceptance. The most popular method in China is the IUD; in Northern Africa, the pill; and in Latin America, female sterilization. Traditional methods account for over 10 percent of users

Although contraceptive methods are not without risk, the risks tend to be small, balanced by some health benefits, considerably outweighed by the risks of pregnancy and childbirth, and dwarfed by the risks of unsafe abortion. The health benefits and risks of each method vary by the individual circumstances and the medical condition of the user; careful counselling of users by family planning providers can further reduce the risks. The IUD, for example, is associated with pelvic inflammatory disease, mainly in women who are at risk of developing sexually transmitted diseases. Barrier methods are not as effective as some other methods in preventing pregnancy, but they have an important noncontraceptive benefit by protecting Couples have to select the method that is best for them!!

Success depends on all the factors and always, if possible, discuss with both couples.

#### 3.3.6. Factors for Effective Family Planning Programs:

There must be access to services.

Services must be provided in both public and private health facilities and through community-based distribution networks.

There must be contraceptive diversity to meet varying family planning needs throughout the life cycle and for both women and men

Counselling must be offered by health care providers trained to respect clients concerns and sensibilities.

Strategic management must take into account contraceptive demand, public and political support, the service delivery infrastructure and the logistical supply system.

Collaboration with the private sector can be an effective means of reaching many more people. And,

Effective information, education and communication is essential.

#### Always rember that

Contraceptive use has no direct effect on the risk of death once pregnant; therefore, if all women were equally likely to adopt effective methods of contraception, irrespective of age, parity, and

other determinants of obstetric risk, increasing contraceptive prevalence would not change the risk of death once pregnant.

A decline in fertility also means that first births, which are riskier, will increase as a proportion of all births. This means that increasing contraceptive prevalence could, in theory, actually lead to an increase in the maternal mortality ratio, even though the maternal mortality rate and lifetime risk of maternal mortality decline.



The purpose of ANC is to care for pregnant mothers and to have all births attended by trained health workers, and to identify pregnancies where risk is high and provide special care for the mother and the infant. There is a large body of evidence from routine statistics and special studies to suggest that women who have received prenatal care experience lower rates of maternal mortality.

Components of prenatal care should include haemoglobin measurement and correction of anaemia, blood pressure measurement (to help detect hypertensive disorders of pregnancy), and the diagnosis and treatment of reproductive tract infections (especially sexually transmitted diseases) and urinary tract infections. Depending on local prevalence levels, it may also be necessary to prevent, screen for, and treat malaria and other infectious or parasitic diseases. Immunization against tetanus, which has benefits for both mother and infant, is an essential component of prenatal care throughout the developing world.

Ante natal care can also play a role in identifying danger signs or predicting complications around delivery by screening for risk factors and arranging for appropriate delivery care when indicated. Risk assessment has proven most useful in the prediction of obstructed or prolonged labour based on height and previous poor obstetric history (for example, caesarean section, still birth). A history of previous postpartum haemorrhage or retained placenta may be indicative of a woman at risk of postpartum haemorrhage.

Mothers have to be encouraged to register for ANC as soon as they know they are pregnant.

## 3.4.2. Activities During the First Ante Natal Care Visit

Diagnose pregnancy History taking Physical Examination Laboratory Examination. Haemoglobin measurement. VDRL test for syphilis is one of the important tests to be done irrespective of any condition provided that the facilities are available. Because syphilis has a grave impact on the foetus then on the new born.

Immunisation: give Tetanus Toxoid injection. If first time repeat after one month.

**Protection:** 2 doses of tetanus toxoid protect for 3 years, 3 doses for 5 years, 4 doses for 10 years and 5 doses for life.

Treat anaemia

Treat syphilis and other problems accordingly



Pre-pregnancy weight and weight gain in pregnancy are both critical and additive in their effect on pregnancy outcome. Equal emphasis should be given to assuring that both are normal.

A pregnant mother has to have weight measurement a month apart, anytime during the second or third trimester. A gain of less than one kg per month is the danger signal, with no weight gain or weight loss being even more severe and calling for immediate action, such as food supplementation directly for the woman.

Mothers should be weighed and counselled at the available opportunity present either during prenatal care or when they bring their children for immunization or growth monitoring,

Arm circumference is the most feasible measurement to implement. The same cut-off point can be used to identify undernutrition in or out of pregnancy and ranges from 21-23.5cm depending on the country or region. Because of the simplicity of arm circumference technology. Which requires only an inexpensive tape, women can measure each other in their own homes.

## 3.4.6. Risk Approach in Maternal Care

Risk approach is a managerial tool for health services to identify people at risk as early as possible and intervene in order to reduce the risk.

What is the basic concept behind this approach?

All women in reproductive age group are vulnerable to disease, death and disability. However, all women are not equally vulnerable and this approach helps to identify mothers who are at a higher risk than others with a lesser risk.

#### Purpose

The main objective of the at – risk approach is the optimal use of existing resources for the benefit of the majority .It attempt to ensure a minimum

of care for all while providing guidelines for the diversion of limited resources to those who most need them. That means

To care for all but to pay special attention to those in greatest need.

The diversion of limited resources to those who most need them.

Detection of risk factors requires

Knowledge of the characteristics associated with poor outcomes and

The ability to recognise and measure them.

#### Criteria to identify high risk women

Identification of high- risk women can be based on two classifications

- 1. Relationships between the risk factor and adverse out come
  - Causative or triggering maternal malnutrition, LBW, placenta

previa, congenital malformation

Contributory - grand multiparty can lead to transverse lie,

Prolapse of the cord

Predictive or associative - previous foetal loss

2. Biological, medical, social condition

Biological - Age, birth interval, weight gain

Medical - diabetes, obstetric complication, pre eclampsia,

health care utilisation

Social - work load, birth attendant, economic status

#### Risk scoring system (RSS)

For detecting risk factors and classifying pregnant women according to risk.

#### Steps to develop RSS

Identify risk factors

Categorise risk factors

Scoring marks - to each risk factor according to severity and effect

on pregnancy, labour and puerperium

RSS has to be done *based on the actual risk in the population.* 

## Consideration in risk scoring



that the maximum proportion of those who may develop problems are identified without overwhelming service capacity.

Some health care systems have established the feasibility of providing maternity waiting homes for women with high-risk pregnancies, where they can wait for the onset of labour close to a health care facility well prepared to handle obstetric problems, without occupying the limited number of hospital beds.

# hospital beds. **3.4.8. Risk Factors Identifiable In ANC** Risk factors identifiable in ANC include: Age under 18 or above 35 Primigravida Previous caesarean section, vacuum, or forceps delivery Previous perinatal death, stillbirth Previous Post partum haemorrhage Previous ante partum haemorrhage More than 6 pregnancies Twins Hydrominos Pre eclampsia Diabetes, cardiac problem, renal disease etc. **3.4.9 Anaemia** Anaemia is very prevalent among women in developing countries, as a

result of iron and/or folate deficiency and of malaria and other parasitic diseases. WHO estimated that arresu (sp10.1018l[meacou209s

are

)Tj-1310.02

08a10.02Tj30b9

term morbidity in women, and at extreme levels may be associated with low birth weight. Anaemia during pregnancy may be aggravated by malaria, hookworm infection, and schistosomiasis.

Death from anaemia results from heart failure, shock, and infection due to lowered resistance. Effective prevention depends ultimately on lifelong nutrition of girls and women, and thus on agricultural and economic factors and food distribution patterns within communities and families. It can, however, be detected and treated simply and effectively during pregnancy.

Though the use of routine iron and folate supplementation in pregnancy has been abandoned in industrial countries where anaemia and subclinical deficiency are rare, this approach almost certainly has a place in areas where they are common; acceptable doses of inexpensive oral supplements can prevent anaemia from developing or treat mild to moderate disease. Supplements may, however, produce unpleasant side effects, such as nausea and constipation, and compliance may be poor, especially in the absence of symptoms of anaemia, or where symptoms are accepted as normal in pregnancy.

Iron can be given intra-muscularly or intravenously to ensure compliance and avoid gastro-intestinal side effects, but haemoglobin does not rise any more rapidly through this form of administration than through adequate oral therapy. Blood transfusion as a treatment for anaemia is discouraged because of the serious dangers of blood borne infection of, notably, HIV, malaria, syphilis, and hepatitis B.

#### 3.4.10 Infections During Pregnancy

Pregnant women are sexually active and at risk of sexually transmitted disease, including HIV/AIDS. In prenatal care screening and treatment for syphilis is routine and is a cost-effective intervention



Providing adequate diagnostic and treatment facilities for patients Limiting complications by early detection and adequate treatment;

Reducing the risk of infection during genital tract procedures through safe delivery procedures

Reducing exposure to infection by offering health education;

Limiting further transmission through counselling and partner referral and

Promoting condom use and targeting family planning programs more aggressively toward men.

Treatment of symptomatic urinary tract infections is important, and it has been shown that screening for asymptomatic bacteriuria, followed by appropriate antibiotic treatment, reduc



its long-term sequelae. The incidence of viral hep0atitis was twice as high for pregnant women than for non-pregnant women, in studies for Ethiopia and Iran. It is also more serious, with case fatality rates up to three and a half times as high. Malnutrition increases the chances of contracting hepatitis, as well as its severity. Premature labour, liver failure, and sever haemorrhage are common complications of severe hepatitis

# 3.4.11 Role of Trained Traditional Birth Attendants (TTBA's)

In general Trained traditional birth attendants are important and helpful in advising and referring during pregnancy & delivery. Because TTBA's can easily identify problems such as

Young primigravida

Previous pregnancy problems

Short stature (depending on local norms of risk)

Bleeding before or during labour

Pre mature rupture of membrane

TBAS - assist 60% -80% deliveries throughout the world are called by different names such as "comadrone" co mother of clients in Latin America. The name explains their importance.

One of the primary aims of trained birth attendant training programs throughout the developing world is to promote clean delivery in the home through deduction and provision of basic supplies such as:

sterile razor blades and washable plastic sheets. It is, however, difficult to ensure cleanliness in all deliveries, particularly where access to clean water is limited.

## 3.4.12. Group Assignment and Discussion

1. Should a pregnant woman fast? Why?

- 2. What do you understand by the word "RISK"? Discuss about cross cultural concepts of being " at risk"
- 3. What is the role of TTBAs in antenatal care?
- 4. What is the Importance of weight measurment during antenatal care?
- 5. What are the effects of anaemia on the health of the mother and the fetoes?
- 6. What are the effects of sexually transmitted diseases on the fetus and the new born?
- 7. What are the problems identified in treating anaemia during pregnancy?

## 3.5 Delivery Care Service

The most elementary knowledge in delivery care is the The 3 c's

Clean hands

Clean delivery service

Clean cutting of the cord

Always discuss with TTBAs

To prepare in Advance

To avoid massage

To avoid vaginal examination

About handling of the cord

About care for the newborn

About referral

About recording. (Recording is a compulsory for TTBAs and all health workers at all Levels) and

Supervision of TTBA's is important and mandatory.

Some traditional practices of TBAs are sound and helpful

Allowing presence of relatives

Encouraging walking around

Allowing free position in delivery

Placing the baby at the mother's breast even before umbilical cord is cut.

One of the primary aims of trained birth attendant training programs throughout the developing world is to promote clean delivery in the home through deduction and provision of basic supplies such as sterile razor blades and washable plastic sheets. It is, however, difficult to ensure cleanliness in all deliveries, particularly where access to clean water is limited.

Educating trained birth attendants, women, their families, and community health workers to recognize the early signs of delivery problems including sepsis is a very important activity to save the life of the mother and the new born.

## 3.5.2. Group Assignment and Discussion

- 1. For promotion of delivery care training of TTBAs is essential. Why?
- 2. What are the important measures to decrease neonatal tetanus?
- 3. What are the common home delivery practices in your birth area in relation to management of labour, and perception of duration of labour?
- 4. What are the common practices that contribute to poor delivery outcome?

## 3.6 Post Natal Care Service

Post Natal Care (PNC) a care up to six weeks in the post partum period. Incorrectly given least attention and usually neglected.

PNC - first day after delivery

PNC - from first day to 6 weeks

During postnatal care always give equal attention and care for both the mother and the new born

## **Objectives of Postnatal Clinic:**



Antenatal care during the prenatal period can improve the health of women and their infants through routine screening and treatment for sexually transmitted diseases, urinary tract infections, and locally prevalent infectious and parasitic diseases. Particularly malaria. It also help to manage hypertensive disorders of pregnancy, and assessing the risk of complications at delivery (particularly obstructed labour),

Prophylactic iron and folate supplements are recommended where anaemia is common and identified, with screening.

Tetanus toxoid immunization is highly effective in reducing neonatal deaths and the 30,000 estimated maternal tetanus deaths yearly.

Health education during the ante natal period may increase awareness of danger signs (such as bleeding, pre-labour rupture of the membranes, and generalized oedema (swelling), offer information about appropriate treatment, including where, how and when to obtain it, and encourage community planning for routine and emergency care, including communication and transport. The most important component of antenatal care, however, is likely to be referral services for women, in case they are needed.

A proportion of the cases of obstructed labour can be predicted, well before labour, form previous obstetric history and height, so that arrangements can be made for adequately supervised labour with access to operative delivery if required. The use of the partograph in labour leads to earlier diagnosis of prolonged labour and more timely intervention or transfer, which can improve the survival chances of mother and infant.

Haemorrhage is largely unpredictable, but can be prevented by routine active management of the third stage of labour by skilled birth attendants using oxytocic drugs. Effective treatment includes rapid manual removal of retained placenta, oxytocic drugs, intravenous fluids, blood transfusion, and surgery.

53

Minimizing vaginal examinations and ensuring clean delivery practices can prevent sepsis at delivery. The latter can be promoted through education of women, training of trained birth attendants and other health care staff and provision of adequate equipment and supplies. Early detection of puerperal sepsis depends on careful postpartum visit of women at home.

Deaths from hypertensive diseases of pregnancy are the most difficult to prevent. However, most recommend for prevention of preeclampsia to give low dose aspirin with calcium supplements. This may become the most effective intervention to reduce mortality, especially in women at high risk and areas of high prevalence if women are seen early in pregnancy. Though the choice of treatment for advanced disease is still under investigation, it is clear that care in referral centres reduces mortality. As such, early detection, education to promote recognition of danger signs, and referral are necessary.

## CHAPTER FOUR

## **Children's Health Problems**

## 4.1 Learning Objectives

The student will be able

To define a child

To identify major problems of children

To understand magnitude of children's problem

To understand the importance of proper early development

To understand causes of PNM, NNM, IMR CHM

To define the role and importance of mothers' health on children

## 4.2.1. General Consideration

A child means ".... every human being below the age of eighteen years, unless under the law applicable to the child, majority is attained earlier."

# **Conventions on the right of the child. Part one, article one 1991**. Every year 13 million children die from preventable diseases. More than 60% are due to

Pneumonia: 3.6 million

Diarrhoea diseases: 3 million

Vaccine presentable diseases and combination of the three: 2.1 million

In Ethiopia there are 2.4 million births per year, however the magnitude of death is very high; 1500 under five's die /day, 210,000 infants die per year, and 350,000 die before they reach their 5<sup>th</sup> year.

Among these deaths 75% are preventable by immunisation and improved management of diarrhoea.

#### 4.2.2.

With favourable environment the process of growth and development is a normal one. Certain stages of growth and development are crucial such as young age, and reproductive age or special characteristics like pregnancy, reproduction, and growth and development.

These conditions make such groups vulnerable and expose them to disease, disability and death (the 3 D's)

This is a major concept that has to be addressed in both curative and preventive services.

Growth is a continuos process and every stage is built on the one before it and it affects the next.

So at every stage

Physiological and psychological requirements has to be fulfilled. If not

It is difficult to catch by or repair the damage

The body's potential to adapt in a healthy way diminishes throughout life

**i.e. the health of the child determines the health of the adult** as also shown in the next paragraph.

Malnutrition and, disease **expose to** poor mental & physical growth poor mental & physical growth **expose to** poor performance at school work poor performance at school work **expose to** reduced adult capacity to earn an income, initiating change, respond to new opportunities reduced adult capacity **expose to** Poor, large families further **exposing to** disease and malnutrition **and the cycle continues with the next generation.** 

In summury, children whose earliest years are faced by hunger or disease or whose minds are not stimulated by appropriate interaction with adults and their environment pay for these early deficits throughout their lives and so does society. Such children are far more likely than their more fortunate peers to do poorly in school, to drop out early, to be functionally illiterate. Collectively, these children who have been deprived in early life therefore affect labor productivity and national economic prosperity.

## Where is the best place to break the cycle?

Before the child is born and during the early years of his/her life. i.e.

Special protection for mental and physical growth

Families, communities and governments must prevent the worst aspects of poverty affecting growth and development.

Special measures to protect those vulnerable months & years by such means as:

Breast feeding (nature protects the vulnerable years) Immunisation.

Growth monitoring,

Management of diarrhoea disease and ARI,

Low cost water and sanitation services etc.

## 4.2.3. Factors That Affect the Health of Children

Some of the factors that affect the health of children include:

Balanced and adequate diet

Poor personal and household hygiene

Lack of safe and adequate water supply

Poor sanitation

High fertility rate

Fast increasing population growth

Poor maternal health services

Maternal education

Low status of women

Poverty etc.

ann /

#### Few indicators for health status of children in Ethiopia

MCH coverage; 25.5% EPI Coverage: 59.7% Fully Immunized: 38.41% Infant mortality rate: 110/1000 Under five mortality rate: 161/1000 ORT use rate 38%

## 4.3 Perinatal Mortality (PM)

## 4.3.1 General Consideration

Of the 13 million deaths each year in children under 5 years old in the developing world, 3 million occur in the first week after delivery. In addition, there are some 4 million stillbirths or late fetal deaths each year. birthweight of at least 1,000 grams, who die.

Ethionia A

Perinatal mortality is the number of late foetal deaths (also called still births) and early neonatal deaths (before day 7 (168 hours) per 1000 births. Deaths of all foetuses and new-borns with at birth weight of 500 gms (gestational age of 22 weeks or crown-heel length of 25 cm, when birth weight is not known), whether alive or dead, should be considered as perinatal deaths.

Among the estimated 25 million low-birth-weight babies born each year worldwide, 24 million are in developing countries where 80% of global births occur, The perinantal mortality rate ranges from 40 to 60 per 1,000 live births in most developing countries, but it is between 6 and 10 in industrial countries. There is always problem of knowing the exact magnitude of PNM due to poor or lack of recording. The above-mentioned figures, in the developing countries, usually come from hospital statistics.

## 4.3.2 Causes of Perinatal Mortality



#### Causes of low birth weight include:

Short stature

Low pre-pregnancy weight

Inadequate weight gain during pregnancy

Anemia

Reproductive tract infections,

Other infections during pregnancy. For example, women suffering from malaria in sub-Saharan Africa give birth to an estimated 3 million severely underweight babies. A woman with HIV has a 25 to 40



## 4.4. Childhood Problems (Selected)

Worldwide about 14 million children under the age of 5 will die each year and Majority of these deaths occur in developing countries.

In developed countries, deaths under age the age of five constitute only a very small proportion of all deaths, while in many developing countries deaths of young children constitute a large share of total deaths. About 40% of all deaths in developing countries are deaths of children under age 5 and nearly 30% of all deaths in the world are deaths of young children in developing countries. The diference in deaths of young children in developed and developing countries shows that the majority of causes of CHM are preventable. Accordingly the major causes of death are infectious, parasitic, respiratory and diarrhoeal diseases which are easly preventable in the developed world. For example, deaths from many of the most common childhood diseases are preventable through immunisation. <u>Research in many contrives has consistently indicated a</u> <u>strong inverse relationship between female education and child mortality.</u>

## 4.4.1. Diarrheal Diseases

Diarrheal diseases are serious illnesses, widespread in developing countries. In virtually all developing countries diarrhea! diseases are among the five leading causes of death in children under five and, in many countries the leading cause of death in children.

Diarrhoea is defined is the passage of three or more loose or watery stools



Mortality caused by dehydration from diarrhoea is the largest single contributor to the mortality of young children

Oral rehydration therapy (ORT) can treat 85 to 95 percent of cases of dehydration from watery diarrhea in all age groups. Oral rehydration therapy does not cure diarrhea, but prevents dehydration, which leads to death. ORT largely replaces intravenous therapy, which requires trained



Use of antimicrobial agents is discouraged because mostly they are ineffective against the causes of most childhood diarrhea and they are sometimes harmful. Prevention of diarrhoea- Diarrhoea can be prevented by the following practices

#### 4.4.2 Malaria

Malaria is a major cause of illness and death in Sub-Saharan Africa. Although persons of all ages can get malaria, two groups are at high risk: children under five years of age and pregnant women.

To reduce the effects of malaria on these high-risk groups, certain types of treatment are necessary. For pregnant women it is important to provide prophylactic treatment with drugs such as chloroquine in order to prevent the risk of abortion of the fetus or low birth weight of the neonate. In areas where malaria is endemic, it is recommended that "presuptive" treatment be given to young children, that is, to treat all young children with drugs when it appears that the fever is due to malaria and that the child will respond to treatment with chloroquine (or other appropriate medications in the case of chloroquine-resistant areas).

## 4.4.3. Vitamin a Deficiency

Vitamin A deficiency (VAD) is a public health problem in more than 75 countries and affects as many as 228 million children sub clinically at a severe or moderate level. Some 3.1 million preschool age children have eye damage due to due to vitamin A deficiency and more than 250,000 preschool children go blind every year.

Vitamin A deficiency is the most preventable cause of blindness worldwide. The impact of vitamin A deficiency, however, is more extensive than the ocular effects. Xerophthalmia and low vitamin A levels are associated with increased mortality and severity of morbidity from respiratory and gastrointestinal disease. Recent findings have indicated that vitamin A is a key modulator of the immune system and may play a role in preventing the development of cancer. Sufficient vitamin A stores could significantly reduce the risk of transmission of HIV from infected mothers to their babies.

Xerophthalmia is an eye disease that results from vitamin A deficiency (VAD) and is the primary cause of blindness among children in the developing world. Inadequate vitamin A status can vary from marginal deficiencies without clinical signs, to the presence of early and reversible clinical signs of

Night blindness (frequently the earliest symptom)

Bitot's spots,

Conjunctival xerosis

In cases of severe depletion with advanced and irreversible corneal changes there is a high probability of blindness.

Children with protein-energy malnutrition, respiratory infections, measles, and/or diarrhea are at especially high risk of developing vitamin A deficiency. Recent research has found that even children with mild



# CHAPTER FIVE

# Health Services for Child Care

# 5.1 Learning Objectives

Understand importance and justification of child care Understand the role of child care in national productivity Describe types of health services and individual contribution to health of the child Understand role of screening, EPI, Growth monitoring on the health of children

Understand the importance of school health

# 5.2 General Consedration

"Blessed are the young, for they shall inherit the national debt" H.Hoover (President of United States of America) Health status of the children of a nation is a highly reliable index of health the population What we do for our children today, especially at their younger age will in large part determine the course of the future of our country and it's future citizens.

In both developed and developing countries children should be placed at the centre stage in all development thinking and implementation. Because care for children is related with:

Future investments as children are the future of the nation.

Strong belief as ours and others culture give high value for having children

Future health because national productivity depends on today's children.

#### 5.3.1 Screening

One of the most neglected services which is often forgotten is screening. It is a very important activity which has to be carried out every day in all institutions delivering child health services. There is an immense benefit for children, as well as to their mothers, by the brief assessment (history and



**1. Fixed (static) facilities** offering immunisation every day in all health institutions. Advantages

No additional costs for transportation



#### **Routes and dosages**

- BCG 0.1cc, intradermal, right deltoid
- DPT 0.5cc, deep intramuscular, on the thigh
- OPV 2-3 drops per os

Measles - 0.5cc, subcutaneous, left upper arm

### **Cold Chain**

Maintaining cold chain is one of the very few important activities that should be conducted, without any exception, by all concerned in the manufacturing of vaccines and delivery of immunization services.

Cold chain is the equipment and people that ensure vaccine potency by keeping vaccine cold all the way from the manufacturer to the child/mother or the consumer.

The important and guiding concept behind cold chain is once vaccine potency is lost it cannot be regained. Using a vaccine that has lost potency is considered to cheat the mother and to leave the infant unprotected and exposed for diseases and disability and possibly to death.

# Levels of cold chain

- 1. Central store usually located in the nations capital
- 2. Regional store located in a major regional town

- 3. Why DPT 3 doses? BCG & measles one?
- 4. Why DPT one month apart?
- 5. Effects if measles vaccine if given at 3 or 4 months?
- 6. Is there maximum Interval between doses of DPT, Polio, TT?
- 7. Is there minimum Interval?
- 8. Do you give polio for a child with diarrhoea?
- 9. A mother who had DPT as a child, does she need TT when becomes an adult and pregnant?
- 10. What the barriers which hinder the successful implementation of EPI in Ethiopia?



Effects of race / ethnicity / genetics <u>Vs</u> nutrition /attitude/ environment International reference populations Local Reference One time measure <u>Vs</u> dynamic measurements

# Importance of growth monitoring

Why do we give so much emphasis for growth monitoring? Because

Growth is a very sensitive measure of health

Weight gain is a very sensitive measure of growth

Growth faltering is the best indicator for early detection of health

problems

Such as nutritional and infectious one can identify steady growth,

which is a best indicator of a child's health.

It is important for follow up of children

It tells the nutritional status in a given community.

If it is done right malnutrition can be identified before it affects the

BRAINstI0 Tc0 Tw0078≸j/TT2 1 Tf0.46 0 TD( )Tj10.02 0 0 10.02o94Tw6.46 489ive m8w(BRAINstI0 Tc0 Tw007



To know the steady growth in regular measurement one has to use Growth Charts. Growth Charts are extremely important and central in growth monitoring.

# **Growth chart**

A Growth chart is a very important record which is used as a personal growth chart for the child and has record of the child's illnesses and progress and has notes about nutrition advice given to mother



Weight and height for age

When age is unknown

- Mid arm circumference and
- Head chest circumference ratio
- Weight for age

Measures Acute ... Weight for height Measures acute malnutrition - wasting Useful for nutrition surveys on older children. 'leight for age

Can be done by all health units, surveys

For children above one year and under 5.

Why between 1 and 5?

There is litter change in arm circumference between 1 and 5 yeas of age.

Growth is in length and the upper arm does not get fatter

Mid upper arm circumference

At birth is 11 cms

At the first it becomes 16 cms and

By the age of 5years it reaches 17 cms. Accordingly

Healthy children above one year have mid- upper arm circumference

of 16 cms.

Undernourished children above 1 year have mid- upper arm circumference of 13.5 cms

Malnourished children have mid- upper arm circumference of <12.5 cms

Head - chest circumference Ratio

Over 6 months the chest circumference is larger than the head and If it is the same or smaller after six months it shows that the child is undernourished.



#### Comparison of Anthropometric Indicators for Growth Monitoring

#### 1. Weight-For-Age

#### **Advantages**

Good basic indicator, combining acute and chronic malnutrition, for monitoring ongoing programs.

Sensitive to small changes (although many variables influence small fluctuations in weight)

Measure is objective and repeatable.

Sole tool (scale) is portable and relatively inexpensive.

Weighing is relatively easy for inexperienced health workers to manage, although it does require a literate worker.

Measure is not time consuming.

# Disadvantages

Not sensitive to a stunted child who is growing well (below but parallel to a normal growth channel) or to the very tall child who may be malnourished.

Relies on ago data, which arc often subject to error. Age data for children below two years old have been found accurate, or, if in error, easily corrected, but it is difficult to accurately estimate unknown ages for children over two years.

Mothers in some countries have objected to hanging than children from the scale during weighing.

# 2. Length/Height-for-Age

#### Advantages

Good indicator of past nutrition problems.

#### Disadvantage

In growth monitoring projects It should be supplemented by another indicator like weight-for-age or weight-for-height because changes in height occur relatively slowly.

Requires two different techniques if programs include all preschoolers: recumbent (lying down) length (children 0-2 years) and standing height (children 3-5 years).

More difficult for unskilled workers to learn to take accurate length/heights than to weigh a child with a simple scale.

Requires two persons to take the measure.

Relies on age data, which are often subject to error.

4. Weight-for-Length/Height

# Advantage

Good indicator to distinguish those who are well proportioned

(weight/height) from those who are thin (or heavy) for their height.

Indicator does not require age data, which are often inaccurate and

difficult to obtain.

Measures are objective and repeatable.

# Disadvantage

Depending on the cut-oft points chosen, weight-for-height can underestimate malt nutrition by classifying those who are short and thin as normal.

Requires taking two measures; therefore, problems of purchasing or making the instruments and transporting them are compounded.

Weighing and measuring height will require more training time and may be too complicated and time consuming for the inexperienced clinic worker to do with frequency.

Some mothers may be reluctant to have their children weighed.

Requires two persons to take length or height measure.

#### Arm Circumference

#### Advantage

Indicator of severe current malt nutrition, whether or not stunting is present

While it may not detect changes as rapidly as weight monitoring, it will indicate changes in nutritional status over a short time.

Measurement is taken with an inexpensive and portable arm tape, which can be made by project per. sonnet.

Quick to use.

Arm tape can be color coded for use by non-literate health workers. Indicator does not require age data, which can be inaccurate and difficult to obtain.

No known objection by community to this measure.

### Disadvantage

Will only identity children with severe malnutrition. It is more difficult to determine who is borderline.

Variability is high on measurement. Field workers need practice taking measurement to do it accurately. Finding the mid-upper arm and placing the tape around the arm without compressing the tissue is difficult.



Children learn healthy habits in school based on the health education received at school from teacher and other health professionals and thus spread the message of healthy living in the community where they live





Promotive services - these can be general or routine, i.e., hygiene, physical exercise and balanced diet

#### Health instruction in the schools

This includes planned and directed health teaching. The program may include:

Systematic classroom teaching

Incidental health education

Correlated and co-ordinated health education

Preparation of Health education curriculum

Community health education

Since the main mission of the school is imparting education, which can used to develop the intellectual capacity to learn various facts and apply them to the ideal and real situation, school health instruction can be considered as the a core area of SHS.

#### Role of schoolteachers in SHS

Recording height/weight/vision/hearing test at regular intervals.

Daily observation of children with a view to spotting any deviations from normal health.

To maintain health record of teachers and other health professionals and thus spread the message of healthy living in the community where they live and grow.

A child who is not well cannot derive the full advantage of education imparted at school.

Early detection of defects in growth and development, vision, hearing, speech, and behavioural problems; correction will help the child to overcome the handicap and thus contribute better to the community where he lives.

# 5.4. Adolescent Health Care

### 5.6.1. General Consederation

Adolescence is a period of transition between childhood and adulthood in which the body develops in size, strength, and reproductive capability. It is a period with abstract thinking and social relationships more from family base to a wider society. Adolescents

Need Psychosocial support and material support

Need opportunity and independent experiment and achievement But the problem is to balance between support and opportunity

Adolescent Health care is a paradox. Why?

Because this group is the healthiest group in **every society** and on the other hand it is highly suffering from problems related to behaviour.

There is an increasing interest in adolescent health care? **Why** Shift of attention from infectious cause to behavioural cause relevance to adolescents.

Changes in socio-cultural and demographic characteristics such as urbanisation, decreasing influence of extended family resulting in

decreased traditional support and control system.

Ease of social and sexual constraints and exposure to unhealthy situations and substances.

Size of adolescents population

Lengthening of adolescent period – wide range between individual's age of puberty and marriage.

Health problems of adolescents are related with problems during

Infancy and childhood and

Adolescence such as nutritional problems, physical stress, and pregnancy. For example nutrition need increases during adolescence and adolescent girls need more after they have started to have menusration. Health problems of adolescents is highly related with Behaviour which is voluntary. The major problems include:

Unwanted pregnancy,

Illicit abortion Adolescent pregnancy is one of the major causes of maternal mortality.

Sexually transmitted diseases, and AIDS

Drug and alcohor and Risk of accidents Risk taking behaviour (adventure) These behavioural problems expose adolescents to

Suicide

Sexual precocity

For Adolescent Health care

Appropriate interaction needs knowledge of what constitutes healthy development

They need services which will be sensitive to their needs

Health promotive services or prevention and correction of problems

has to be supported by policies and legislation in sections such as

health, education, criminal justice youth, sports and culture, religious affairs etc.

# CHAPTER SIX

# **Breast-feeding and Weanining Food**

In prevention of diarrhea, especially among small infants breast-feeding plays the major and important role. Breast milk plays an important role in both the prevention and treatment of infant diarrhea. From a prevention viewpoint, breast milk provides a natural immunity and is generally safe from contamination. From a treatment viewpoint, breast milk, when given during ORT, helps provide extra water in addition to the salts in ORT, and helps restore the nutritional status of the child.

The increasing use of formula feeding by mothers, particularly in urban and semi urban areas is considered one of the leading causes of diarrhea, and malnutrition. Many mothers adopt formula feeding because of its flexibility and ease of use, freeing them to work. Others are convinced by the aggressive marketing campaign of commercial formula companies and by the appeal or modernity that bottle-feeding has come to represent.

Most poor mothers have no safe water to mix with the formula, and have problems to properly maintain bottle sterility, and often dilute the formula to make it last longer. These actions increase the likelihood of bacterial contamination and reduce the nutritional benefit of the product. As a response to this growth in improper bottle-feeding, a campaign has been launched worldwide to promote continued breastfeeding and to develop appropriate weaning foods for children.

#### Breastfeeding and bottle-feeding: advantages & disadvantages

#### Advantages of breast-feeding:

Naturally suited to needs and digestion of infants Needs no preparation, less work for mother Ready on demand Inexpensive

Clean

Right temperature & concentration

Contains protective elements for infant

Infant benefits from cuddling and close contact with mother

May delay conception, (however is not reliable as a contraceptive)

Helps uterus of mother return to normal size

#### Disadvantages of breast-feeding:

Severely malnourished mother who breastfeeds is depriving both herself and her child of vital nutrients.

# Advantages of bottle-feeding

(These may not be advantages for the baby)

Allows mother more independence, ability to work away from home Allows other members of family to feed child

# **Disadvantages of bottle-feeding:**

Formula is expensive

Formula needs to be accurately mixed for adequate nutrition

Takes preparation time

Formula needs to be prepared using hygiene practices

Baby is more susceptible to diseases & infections when bottles are

contaminated

Fuel needed for heating water

Need adequate amounts of safe water to prepare formula and clean bottle

More than one bottle is needed

Need cleaning utensils and soap

#### **Weaning Foods**

It is generally held that "breast milk alone, from adequately nourished mothers, is sufficient food for infants up to six months of age. After six months, breast milk is a valuable supplement to weaning food.

The actual weaning period varies from one culture to another. Supplemental feeding can be introduced almost immediately after birth in some cultures. It is more common that at three to five months, mothers will start introducing weaning foods, yet in some cultures weaning may be delayed until the ninth or tenth month. In addition to identifying existing weaning schedules it will be necessary to look at the kind of weaning foods and the way in which they are prepared.

When discussing with mothers about weaning the following points has to be considered

Cooking temperature which destroys bacteria

Reducing the time between food preparation and child feeding Hand-washing before food preparation which will reduce bacterial Contamination

Use of clean or boiled water when possible.

Weaning food can be prepared from food items available at home

# REFERANCE

- Health and Health Related Indicators, *Planning and programming*, Minstry of Health, 1991 (Eth. Cal)
- 2. <u>Tropical Health</u> Conscise Notes, Obsteterics. C.Hoverd and R.Brown
- Reproductive Health, Strategy for the African region 1998-2007, WHO, <u>Regional Office for Africa</u>
- 4. <u>Primary Health Care Technologies at the Family and Community</u> <u>levels</u>. UNICEF AGA Khan Foundation WHO, 1986
- <u>Population Reports, Immunizing the World's Children</u> 1, 5, April 1986
- <u>Risk Approach for Maternal and Child Health Care</u>, WHO, Geneva, 1986
- <u>WHO Technical Report Series # 600,1976</u>. Fifth report WHO TRS 1969 # 428
- Humphrey, J.H., et.al. 1992. Vitamin <u>A deficiency and attributable</u> <u>mortality among under 5 year olds</u>. Bulletin WHO, 70, 225-232.
- Sommer, A., et.al. 1983 <u>Increased mortality in children with mild</u> <u>vitamin A deficiency</u>. Lancet, 2, 585-588.
- 10. Joint Committee on Health policy of the World Health Organization (WHO) and UNICEF on vitamin A
- 11. Conventions on the right of the child. 1991